Zoom - Installation Instructions Model ZO-

Please read all instructions prior to installation and keep for future reference!







7777 N. Merrimac Ave Niles, IL 60714

T 224.333.6033 F 224.757.7557

info@luminii.com www.luminii.com



Conforms to ANSI/UL STD 2108

No. 250.0-08

Certified to CAN/CSA STD C22.2

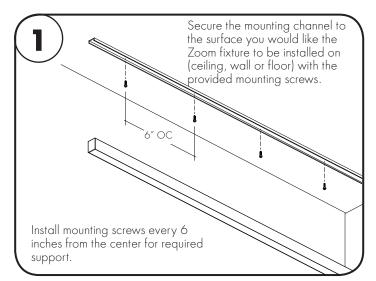
Product should be installed by a qualified electrician.

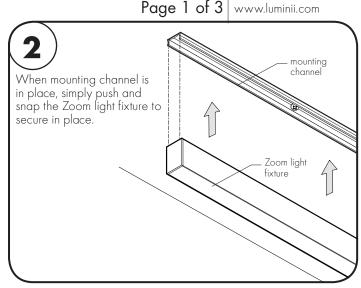
2. Prior to installation ensure power is off at fuse box to prevent electrical shock.

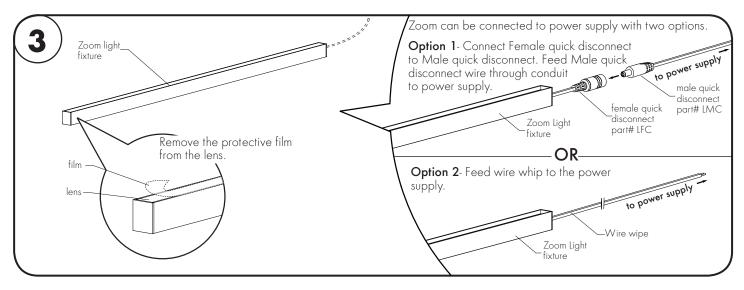
3. Use only with Class 2 power supply.

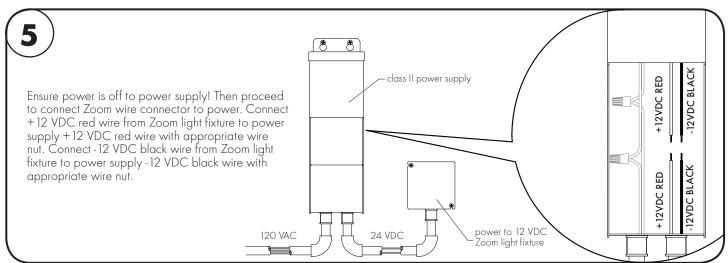
Suitable for wet locations. 4.

Suitable for installation within the closet storage space.









Zoom - Installation Instructions Model ZO-

Product should be installed by a qualified electrician.

Please read all instructions prior to installation and keep for future reference! [U] us .







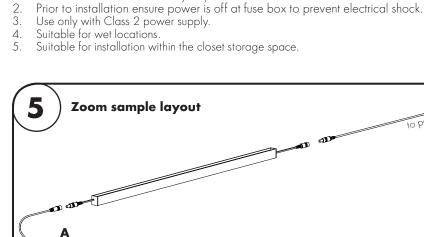
7777 N. Merrimac Ave Niles, IL 60714 T 224.333.6033

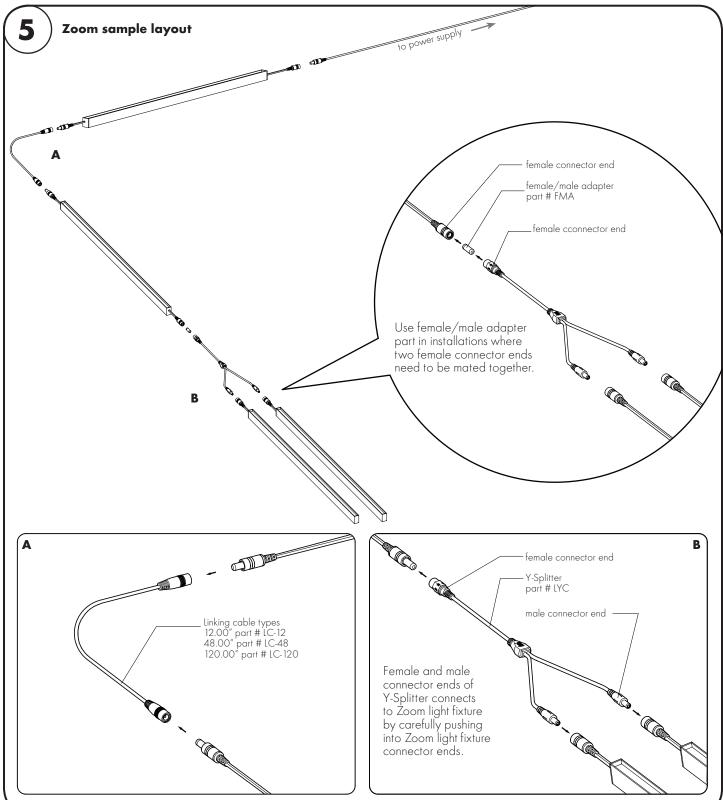
F 224.757.7557 info@luminii.com www.luminii.com



Conforms to ANSI/UL STD 2108 Certified to CAN/CSA STD C22.2 No. 250.0-08

Page 2 of 3





Zoom - Installation Instructions Model ZO-

Please read all instructions prior to installation and keep for future reference! CUL US .



Conforms to ANSI/UL STD 2108





7777 N. Merrimac Ave Niles, IL 60714

> T 224.333.6033 F 224.757.7557 info@luminii.com www.luminii.com

Product should be installed by a qualified electrician.

Prior to installation ensure power is off at fuse box to prevent electrical shock.

Use only with Class 2 power supply.

4. Suitable for wet locations.

Suitable for installation within the closet storage space.

Certified to CAN/CSA STD C22.2 No. 250.0-08 Page 3 of 3

multiple powerfeed layouts

