16° NARROW BEAM



#### **OVERVIEW**

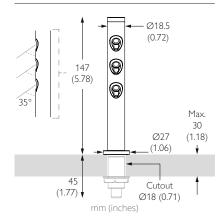
Stacko Tilt Fixed End is a Constant Current miniature display lighting product. It has four beam distributions and is a part of the modular Stacko Collection allowing users to 'stack' products together to create unique lighting set-ups that comes as standard in white, black and brushed aluminium. There are 3 light engines totalling 306lm | 3.36W. Each narrow beam in our 102lm light engine has a peak intensity of 794cd. This 'End' module closes the circuit and does not accept further modules. There can only be a maximum of 10 light engines per Stacko circuit or driver. The luminaire is compatible with our Minipoint system that enables a plug and play setup where luminaires can be swapped to suit changing lighting requirements.

ļ	Part L1A / L1B (Dwellings)	EXEMPT
PART	Part L2A (General)	EXEMPT
¥	Part L2A (Display)	EXEMPT

### PERFORMANCE

FWHM	16°	Category	IP20
Luminous Flux	Total: 282 lm   Per Light Engine: 94 lm	Material	Machined AL 6063-T6   Machined Brass
Light Engines	3	Finishes	Brushed Aluminium   White RAL9010   Matte Black Anodised   Rubbed Bronze*   Polished Brass*   Brushed Brass *   Polished
CCT	2700K   3000K		Nickel*
CRI Min.	95 TYP	Weight	88g   0.19lb
Drive Current	350 mA	Mounting	Minipoints
Nom. Voltage	9.6 V	Movement	Pan 360°   Tilt N/A
Max. Wattage	3.36 W	Lockable	N/A
Dimming	0-10V   DALI	Accessories	N/A   N/A
Driver Type	Constant Current   Remote	TM65   TM66	8.36kgCO2e   2.4
Class	SELV   Class III	Lifetime	L90B10 100,000hrs   5 year warranty

#### DIMENSIONS

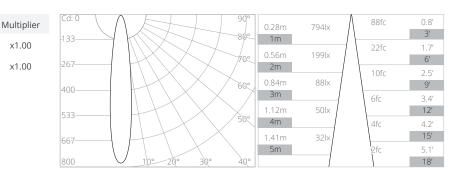


# **PHOTOMETRY**

ССТ

2700K

3000K



Data at 3000K, Single Light Engine

Finish

White RAL 9010

Black RAL 9005

Rubbed Bronze

Polished Brass

Brushed Brass

Brushed Aluminium

# LUMINAIRE ORDER CODE

Model			Finish			ССТ		Beam Angle	Model		
1003-E	-			-					770-M-A-DC	-	
		WH	White RAL 9010		2795	2700K 95CRI	16	Narrow			WH
		EBA	Black RAL 9005		3095	3000K 95CRI	23	Medium			EBA
		AL	Brushed Aluminium				45	Flood			AL
		RB	Rubbed Bronze				90	Wide Flood			RB
		PB	Polished Brass								PB
		SB	Brushed Brass								SB

#### Example Code: 1003-E-WH-309516

\*Premium & custom finishes are built to order, subject to an extended lead time & MOQ See Drivers, Power Supplies and Accessories sections for further order codes

Example Code: 770-M-A-DC-WH





23° MEDIUM BEAM



### **OVERVIEW**

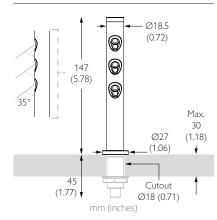
Stacko Tilt Fixed End is a Constant Current miniature display lighting product. It has four beam distributions and is a part of the modular Stacko Collection allowing users to 'stack' products together to create unique lighting set-ups that comes as standard in white, black and brushed aluminium. There are 3 light engines totalling 306lm | 3.36W. Each medium beam in our 102lm light engine has a peak intensity of 359cd. This 'End' module closes the circuit and does not accept further modules. There can only be a maximum of 10 light engines per Stacko circuit or driver. The luminaire is compatible with our Minipoint system that enables a plug and play setup where luminaires can be swapped to suit changing lighting requirements.

ТГ	Part L1A / L1B (Dwellings)	EXEMPT
PART	Part L2A (General)	EXEMPT
Ϋ́	Part L2A (Display)	EXEMPT

### PERFORMANCE

FWHM	23°	Category	IP20
Luminous Flux	Total: 276 lm   Per Light Engine: 92 lm	Material	Machined AL 6063-T6   Machined Brass
Light Engines	3	Finishes	Brushed Aluminium   White RAL9010   Matte Black Anodised   Rubbed Bronze*   Polished Brass*   Brushed Brass *   Polished
CCT	2700K   3000K		Nickel*
CRI Min.	95 TYP	Weight	88g   0.19lb
Drive Current	350 mA	Mounting	Minipoints
Nom. Voltage	9.6 V	Movement	Pan 360°   Tilt N/A
Max. Wattage	3.36 W	Lockable	N/A
Dimming	0-10V   DALI	Accessories	N/A   N/A
Driver Type	Constant Current   Remote	TM65   TM66	8.36kgCO2e   2.4
Class	SELV   Class III	Lifetime	L90B10 100,000hrs   5 year warranty

#### **DIMENSIONS**

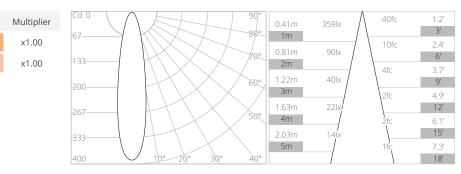


# **PHOTOMETRY**

ССТ

2700K

3000K



Data at 3000K, Single Light Engine

# LUMINAIRE ORDER CODE

Model			Finish			ССТ		Beam Angle	 Model			
1003-E	-			-					770-M-A-DC	-		
		WH	White RAL 9010		2795	2700K 95CRI	16	Narrow			WH	
		EBA	Black RAL 9005		3095	3000K 95CRI	23	Medium			EBA	
		AL	Brushed Aluminium				45	Flood			AL	
		RB	Rubbed Bronze				90	Wide Flood			RB	
		РВ	Polished Brass								PB	
		SB	Brushed Brass								SB	

#### Example Code: 1003-E-WH-309523

\*Premium & custom finishes are built to order, subject to an extended lead time & MOQ See Drivers, Power Supplies and Accessories sections for further order codes

**MINIPOINT ORDER CODE** 

WH	White RAL 9010
EBA	Black RAL 9005
AL	Brushed Aluminium
RB	Rubbed Bronze
PB	Polished Brass
SB	Brushed Brass

Finish

Example Code: 770-M-A-DC-WH



STATIC WHITE

45° FLOOD BEAM



#### **OVERVIEW**

Stacko Tilt Fixed End is a Constant Current miniature display lighting product. It has four beam distributions and is a part of the modular Stacko Collection allowing users to 'stack' products together to create unique lighting set-ups that comes as standard in white, black and brushed aluminium. There are 3 light engines totalling 306Im | 3.36W. Each flood beam in our 102Im light engine has a peak intensity of 109cd. This 'End' module closes the circuit and does not accept further modules. There can only be a maximum of 10 light engines per Stacko circuit or driver. The luminaire is compatible with our Minipoint system that enables a plug and play setup where luminaires can be swapped to suit changing lighting requirements.


Ţ	Part L1A / L1B (Dwellings)	EXEMPT
PART	Part L2A (General)	EXEMPT
Ϋ́	Part L2A (Display)	EXEMPT



## PERFORMANCE

FWHM	45°	Category	IP20
Luminous Flux	Total: 279 lm   Per Light Engine: 93 lm	Material	Machined AL 6063-T6   Machined Brass
Light Engines	3	Finishes	Brushed Aluminium   White RAL9010   Matte Black Anodised
ССТ	2700K   3000K	Finishes	Rubbed Bronze*   Polished Brass*   Brushed Brass *   Polished Nickel*
CRI Min.	95 TYP	Weight	88g   0.19lb
Drive Current	350 mA	Mounting	Minipoints
Nom. Voltage	9.6 V	Movement	Pan 360°   Tilt N/A
Max. Wattage	3.36 W	Lockable	N/A
Dimming	0-10V   DALI	Accessories	N/A   N/A
Driver Type	Constant Current   Remote	TM65   TM66	8.36kgCO2e   2.4
Class	SELV   Class III	Lifetime	L90B10 100,000hrs   5 year warranty

#### **DIMENSIONS**

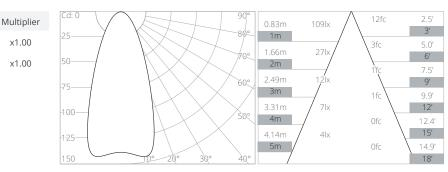


# **PHOTOMETRY**

ССТ

2700K

3000K



Data at 3000K, Single Light Engine

# LUMINAIRE ORDER CODE

Model			Finish			ССТ		Beam Angle	
1003-E	-			-					7
		WH	White RAL 9010		2795	2700K 95CRI	16	Narrow	
		EBA	Black RAL 9005		3095	3000K 95CRI	23	Medium	
		AL	Brushed Aluminium				45	Flood	
		RB	Rubbed Bronze				90	Wide Flood	
		РВ	Polished Brass						
		SB	Brushed Brass						

#### **MINIPOINT ORDER CODE**

Model			Finish
770-M-A-DC	-		
		WH	White RAL 9010
		EBA	Black RAL 9005
		AL	Brushed Aluminium
		RB	Rubbed Bronze
		PB	Polished Brass
		SB	Brushed Brass

Example Code: 1003-E-WH-309545

\*Premium & custom finishes are built to order, subject to an extended lead time & MOQ See Drivers, Power Supplies and Accessories sections for further order codes

Example Code: 770-M-A-DC-WH



90° WIDE FLOOD BEAM

# D

-

## **OVERVIEW**

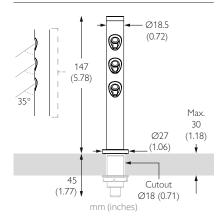
Stacko Tilt Fixed End is a Constant Current miniature display lighting product. It has four beam distributions and is a part of the modular Stacko Collection allowing users to 'stack' products together to create unique lighting set-ups that comes as standard in white, black and brushed aluminium. There are 3 light engines totalling 306lm | 3.36W. Each wide flood beam in our 102lm light engine has a peak intensity of 26cd. This 'End' module closes the circuit and does not accept further modules. There can only be a maximum of 10 light engines per Stacko circuit or driver. The luminaire is compatible with our Minipoint system that enables a plug and play setup where luminaires can be swapped to suit changing lighting requirements.

	Part L1A / L1B (Dwellings)	EXEMPT
PART	Part L2A (General)	EXEMPT
¥	Part L2A (Display)	EXEMPT

PE	RFO	RM	AN	CE

FWHM	90°	Category	IP20
Luminous Flux	Total: 207 lm   Per Light Engine: 69 lm	Material	Machined AL 6063-T6   Machined Brass
Light Engines	3 2700K   3000K	Finishes	Brushed Aluminium   White RAL9010   Matte Black Anodised   Rubbed Bronze*   Polished Brass*   Brushed Brass *   Polished Nickel*
CRI Min.	95 TYP	Weight	88g   0.19lb
Drive Current	350 mA	Mounting	Minipoints
Nom. Voltage	9.6 V	Movement	Pan 360°   Tilt N/A
Max. Wattage	3.36 W	Lockable	N/A
Dimming	0-10V   DALI	Accessories	N/A   N/A
Driver Type	Constant Current   Remote	TM65   TM66	8.36kgCO2e   2.4
Class	SELV   Class III	Lifetime	L90B10 100,000hrs   5 year warranty

### DIMENSIONS

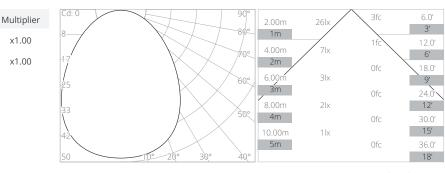


# **PHOTOMETRY**

ССТ

2700K

3000K



Data at 3000K, Single Light Engine

# LUMINAIRE ORDER CODE

Model			Finish			ССТ		Beam Angle	Model
1003-E	-			-					770-M-A-E
		WH	White RAL 9010		2795	2700K 95CRI	16	Narrow	
		EBA	Black RAL 9005		3095	3000K 95CRI	23	Medium	
		AL	Brushed Aluminium				45	Flood	
		RB	Rubbed Bronze				90	Wide Flood	
		РВ	Polished Brass						
		SB	Brushed Brass						

### **MINIPOINT ORDER CODE**

Model		Finish		
770-M-A-DC	-			
		WH	White RAL 9010	
		EBA	Black RAL 9005	
		AL	Brushed Aluminium	
		RB	Rubbed Bronze	
		PB	Polished Brass	
		SB	Brushed Brass	

Example Code: 1003-E-WH-309590

\*Premium & custom finishes are built to order, subject to an extended lead time & MOQ See Drivers, Power Supplies and Accessories sections for further order codes

Example Code: 770-M-A-DC-WH



RoHS Declare. Declare. CE UK

# **STACKO**

# DRIVER COMPATIBILITY

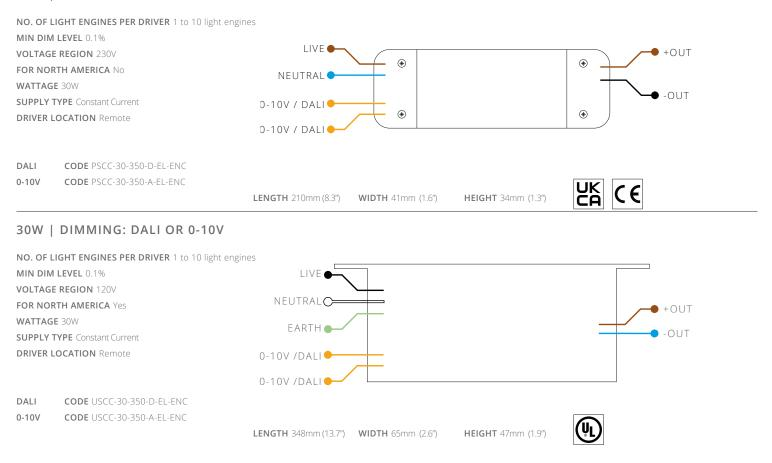
## DRIVERS

#### NO. OF LIGHTS PER DRIVER

Stacko has a varying number of light engines per product. There can only be a maximum of 10 light engines per Stacko circuit or driver. The Stacko range is compatible with our Minipoint system that enables a plug and play setup where luminaires can be swapped to suit changing lighting requirements.

Stacko Tilt Fixed End	3 Light engines
Stacko Tilt Fixed Mid	3 Light engines
Stacko Straight Fixed End	5 Light engines
Stacko Straight Fixed Mid	5 Light engines
Stacko Multi-Aim 3 End	3 Light engines
Stacko Multi-Aim 3 Mid	3 Light engines
Stacko Aim End	1 Light engine
Stacko Aim Mid	1 Light engine

### 30W | DIMMING: DALI OR 0-10V

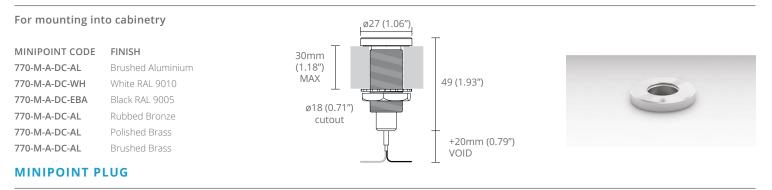


precision

MOUNTING OPTIONS

# **MOUNTING OPTIONS**

# **NODE MINIPOINT**



# For closing an open circuit / unused minipoint

MINIPOINT CODE	FINISH
770-BPA-AL	Brushed Aluminium
770-BPA-WH	White RAL 9010
770-BPA-EBA	Black RAL 9005
770-BPA-RB	Rubbed Bronze
770-BPA-PB	Polished Brass
770-BPA-SB	Brushed Brass



