## KRS, KRM, KRL & KRXL Channel - Installation Instructions Models KRSC-XX, KRMC-XX, KRLC-XX, & KRXLC-XX

### Please read all instructions prior to installation and keep for future reference!

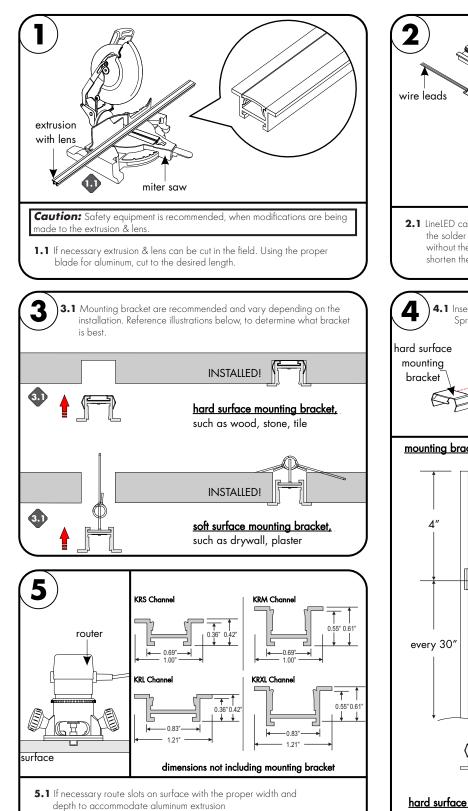
1. Product to be installed by a qualified electrician.

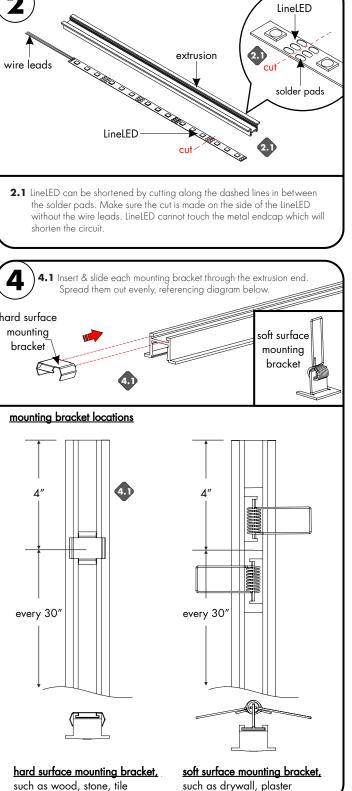
2. Prior to installation ensure power is off at fuse box to prevent electrical shock.

# Iuminii

7777 Merrimac Ave Niles, IL 60714 T 224.333.6033 F 224.757.7557 info@luminii.com www.luminii.com

Page 1 of 2





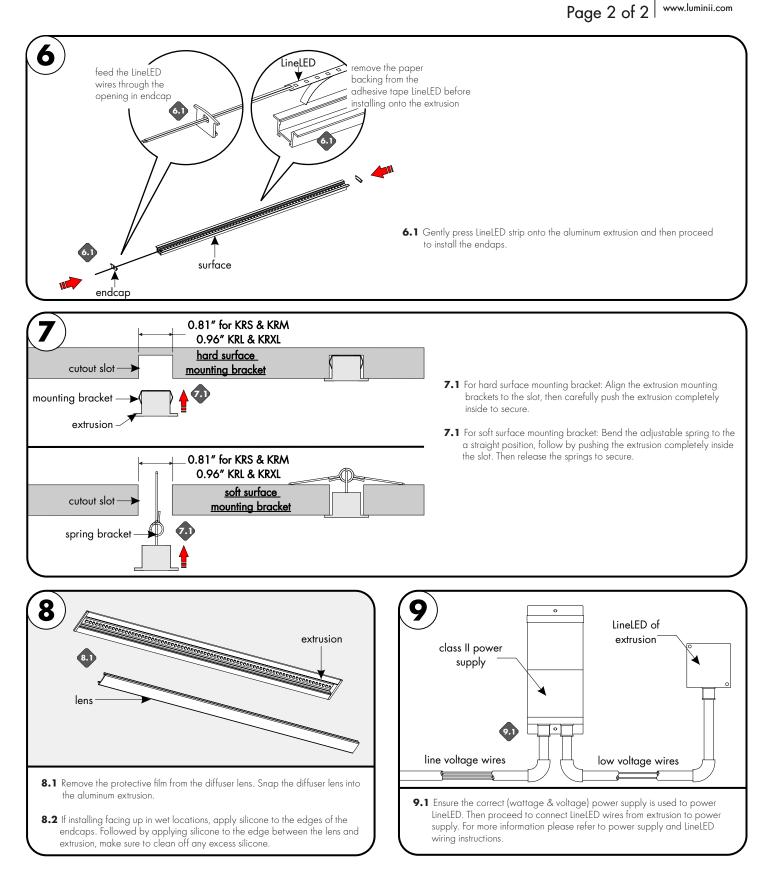
(reference step 7 for slot width)

## KRS, KRM, KRL & KRXL Channel - Installation Instructions Models KRSC-XX, KRMC-XX, KRLC-XX, & KRXLC-XX

#### Please read all instructions prior to installation and keep for future reference!

1. Product to be installed by a qualified electrician.

2. Prior to installation ensure power is off at fuse box to prevent electrical shock.



Uminii

7777 Merrimac Ave Niles, IL 60714

T 224.333.6033

F 224.757.7557

info@luminii.com