Extruded aluminum profile





Features

The RO1.5 Channel is a linear aluminum extrusion that has been designed to fit many LED lighting needs. Mounting bracket option allow for great flexibility in any application; from fixed installations like a closet rod light fixture. Substantial aluminum mass in profile provides excellent heat sink for high power LEDs. RO 1.5 extrusion comes with two choices of optical lenses. Extrusion and lenses are field cuttable.

Silver anodized, White, Black, Bronze

Diffuser Lens

Polycarbonate, snap-in-place, UV resistant

Mounting

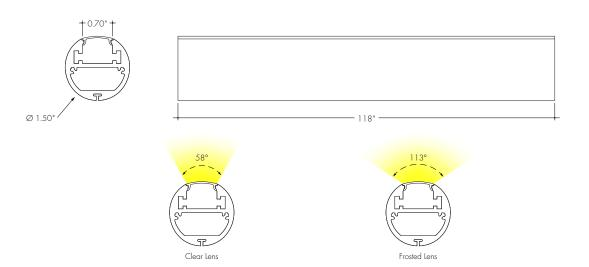
Multiple mounting brackets

Warranty

7 Years

Declare. MADE IN

Product Dimensions



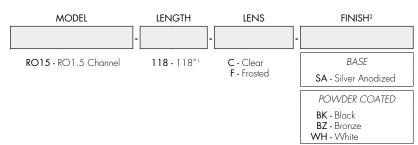
	Lens Options
Actual Length	-118″
Available Lenses	- Clear - Frosted

TRANSMISSION PERCENTAGE (COMPARED TO LED TAPE WITHOUT CHANNEL)

LENS	TRANSMISSION %
Clear Lens	65%
Frosted Lens	41%

See LED tape spec sheet for lens dotting characteristics & compatibility

Ordering code




- For Channels and Lenses over 96', incremental shipping charges will apply.
 Powder Coat finishes may have extended lead times. Custom RALs are available, please consult Inside Sales with specific request.



All accessories sold separately.

Mounting Brackets



End Caps

EC-RO15-H3-XX Endcap





EC-RO15-H5-XX Endcap with powerfeed opening

XX	Color
SA	Silver Anodized
WH	White
BK	Black
BZ	Bronze

