## 0-10V Power Supply 3X96 Watt - Installation Instructions

Models PS-010V-LIN-D-3X96-24 & PS-010V-LOG-D-3X96-24

## Please read all instructions prior to installation and keep for future reference!

This class 2 power supply is to be installed by a qualified electrician in accordance with the National Electrical Code (NEC) and local building codes. The power supply must be installed in a well ventilated area and free from explosive gases and vapors. Proper operation requires the free flow of air. Power supply is well suited for LED or resistive loads at or below their maximum output rating per circuit. Suitable For Damp Location.

WARNING! Risk of Fire or Electric Shock, Do Not Interconnect Output Terminal.



REVO.2

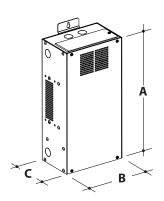
09192024

SUCH USE IN ACCORDANCE WITH UL2043 7777 Merrimac Ave Niles, IL 60714 T 224.333.6033 F 224.757.7557 info@luminii.com

www.luminii.com

1/2


/ 2

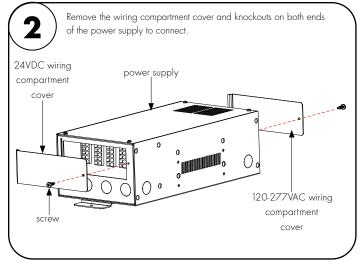


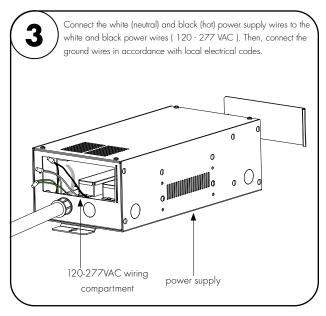
Models	PS-010V-LIN-D-3X96-24 PS-010V-LOG-D-3X96-24
<b>A.</b> Height	13.00"
B. Width	6.60"
C. Depth	4.20"
MAX Load	3 x 96 Watts

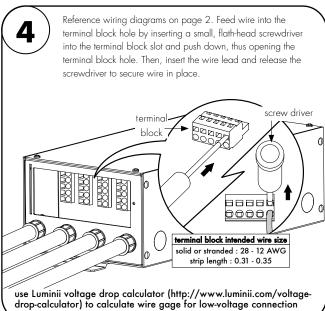
Before installing, check the label and ensure the power supply has the proper input voltage, output voltage, and wattage for the job. Check the wire markings to ensure they match the wiring diagram below. Refer to table above for the maximum loads supported by each power supply.

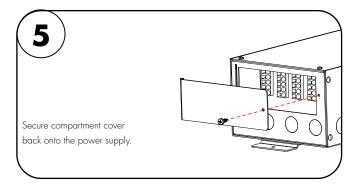
It is recommended that the power supply be mounted vertically & mount a minimum of 12" above ground level or deck, 24" below ceiling, and allow 4" of clearance around power supply (excluding the mounting side) to provide for proper air circulation. Use the provided hardware to mount properly to wall.











## 0-10V Power Supply 3X96 Watt - Installation Instructions

Models PS-010V-LIN-D-3X96-24 & PS-010V-LOG-D-3X96-24

## Please read all instructions prior to installation and keep for future reference!

This class 2 power supply is to be installed by a qualified electrician in accordance with the National Electrical Code (NEC) and local building codes. The power supply must be installed in a well ventilated area and free from explosive gases and vapors. Proper operation requires the free flow of air. Power supply is well suited for LED or resistive loads at or below their maximum output rating per circuit. Suitable For Damp Location.

WARNING! Risk of Fire or Electric Shock, Do Not Interconnect Output Terminal.



REVO.2

09192024

PLENUM FOR SUCH USE IN ACCORDANCE WITH UL2043

Niles, IL 60714 T 224.333.6033 F 224.757.7557 info@luminii.com

2/2



