LineLED 24V - Installation Instructions

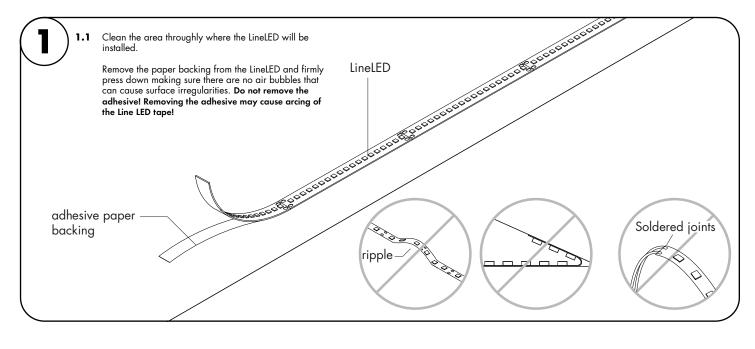
Models LL42-LL72-

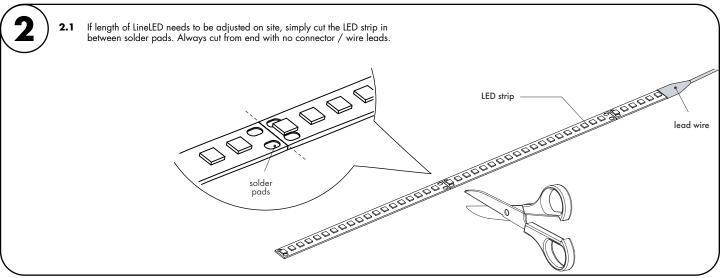
Please read all instructions prior to installation and keep for future reference!

- PRODUCT SHOULD BE INSTALLED BY A QUALIFIED ELECTRICIAN.
 ENSURE POWER IS OFF AT FUSE BOX PRIOR TO INSTALLTION TO PREVENT ELECTRICAL SHOCK.
- 3. USE ONLY WITH CLASS 2 POWER UNIT.

- 4. SUITABLE FOR DAMP LOCATIONS.
 - 5. FOR UNDER CABINET OR SHELF MOUNT.
 - 6. CONFORMS TO UL STD 2108. CERTIFIED TO CSA STD
 - C22.2 NO.250.0.

Attention: Always test LineLED operation before installing. Connect LineLED to power supply to ensure it is working properly and no damage has occured during shipping.





REV0.3 10082024

1/3



LineLED 24V - Installation Instructions

Models LL42-LL72-

Please read all instructions prior to installation and keep for future reference!

- PRODUCT SHOULD BE INSTALLED BY A QUALIFIED ELECTRICIAN.
 ENSURE POWER IS OFF AT FUSE BOX PRIOR TO INSTALLTION TO PREVENT ELECTRICAL SHOCK.
- 3. USE ONLY WITH CLASS 2 POWER UNIT.

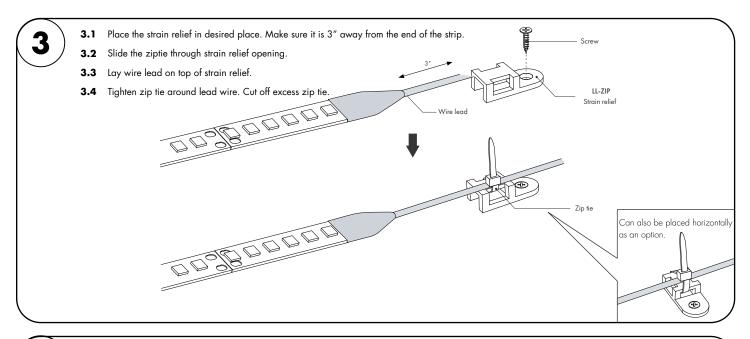
- 4. SUITABLE FOR DAMP LOCATIONS.
- 5. FOR UNDER CABINET OR SHELF MOUNT.
- 6. CONFORMS TO UL STD 2108. CERTIFIED TO CSA STD
 - C22.2 NO.250.0.

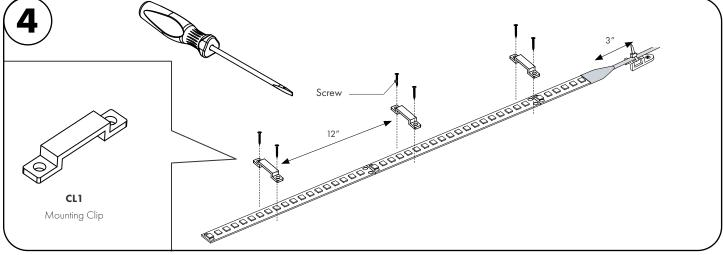
REVO.3

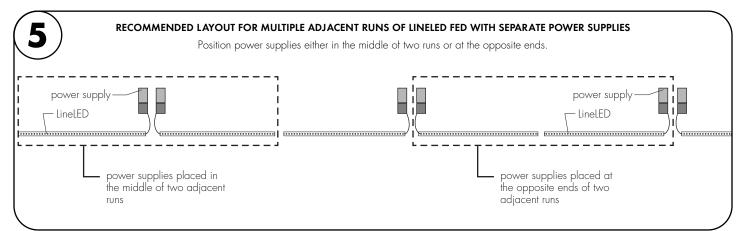
10082024

2/3

7777 Merrimac Ave Niles, IL 60714 T 224.333.6033 F 224.757.7557 info@luminii.com www.luminii.com







LineLED 24V - Installation Instructions

Models LL42-LL72-

Please read all instructions prior to installation and keep for future reference!

- PRODUCT SHOULD BE INSTALLED BY A QUALIFIED ELECTRICIAN.
 ENSURE POWER IS OFF AT FUSE BOX PRIOR TO INSTALLTION TO PREVENT ELECTRICAL SHOCK.
- 3. USE ONLY WITH CLASS 2 POWER UNIT.

- 4. SUITABLE FOR DAMP LOCATIONS.
- 5. FOR UNDER CABINET OR SHELF MOUNT.
- 6. CONFORMS TO UL STD 2108. CERTIFIED TO CSA STD
 - C22.2 NO.250.0.
 - 110.230.0.



10082024

3/3

7777 Merrimac Ave Niles, IL 60714 T 224.333.6033 F 224.757.7557 info@luminii.com www.luminii.com

Power Supply Wiring Diagram

Note: Prior to installation all 24VDC wires must be present near fixture. Refer to the power supply installation instructions for additional information.



Static White Wiring Diagram PDF