## Linear Illumination System



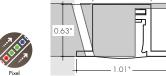




- 24VDC Class 2 fixtures made to order up to 144". Fixtures can be linked up to 32' depending on output
- Suitable for millwork, architectural reveals, accent lighting and recessed applications
- Approved for closet/storage space installation per NEC 410.16(A) (3) and 410.16(C)(5) on outputs 5.7W/ft or less
- Class two listed for damp locations
- Dot free even illumination with frosted lens
- Proprietary strong bond solder method handles up to 50 lbs of pull force on wire leads and connectors
- Warm Dim follows the incandescent dimming curve and is compatible with MLV, ELV, and Incandescent dimmers
- Tunable White allows individual control of CCT and output, can be paired with Vintage Dim power supply for warm dim effect
- RGB offers balanced output across the color gamut and a true white with RGBW
- Smart Pixel allows for infinite color combinations with cascading and chasing effects
- Average Life (L70): 50,000hrs
- 7 year warranty







### Finish Options (see page 3 for additional information)









, -	JE U . S
JD <sup>ns</sup>	TITLE
TED	COMPLIA

## **Technical Information**

TYPE	Warm Dim	Tunable	e White	RG	BW	R	GB	Pixel		
OUTPUT OPTIONS	WD68SO (19K-27K)	TW68SO (27K-65K)	TW68HO (27K-65K)	RGBW36SO	RGBW36HO	RGB42SO	RGB42HO	RGBWX18SO	RGBX18SO	
Lumens Output (all channels full on) (with a Clear Lens)	285 lm/ft	345 lm/ft	415 lm/ft	173 lm/ft	287 lm/ft	172 lm/ft	253 lm/ft	209 lm/ft	138 lm/ft	
Average Power Consumption (for a 4' section)	5.4 W/ft	4.6 W/ft	5.6 W/ft	4 W/ft	7.6 W/ft	4.5 W/ft	8.3 W/ft	5.7 W/ft	4.5 W/ft	
Efficacy	53 lm/W	75 lm/W	74 lm/W	43 lm/W	38 lm/W	38 lm/W	30 lm/W	37 lm/W	31 lm/W	
Max Run Length (in series)	20 ft	32 ft	12 ft	26 ft	13 ft	28 ft	13 ft	20 ft	30 ft	
Ambient Operating Temperature Range*	-5°F - 105°F (-20°C - 40°C)		105°F - 40°C)	-5°F - 115°F (-20°C - 45°C)	-5°F - 95°F (-20°C - 35°C)	-5°F - 115°F (-20°C - 45°C)	-5°F - 90°F (-20°C - 30°C)	-5°F - ( - 20°C	125°F -50°C)	
Control/Dimming Protocol	MLV, ELV, Inc.	0-10\	V, DMX		D/	ΜX		SPI Protocol UCS 2904	SPI Protocol UCS 2903	

<sup>\*</sup>Ambient Operating Temperature Range to maintain 170 of 50k+ hours in normal mounting conditions for the fixture. Exceeding Ambient Operating Temperature Range may result in decreased life output. Consult Technical Support for specific inquiries

,	Warm Dim (WD68)												
	TM-30												
CCT	CRI	$R_{f}$	$R_g$	R <sub>9</sub>									
1900K	96	92	96	94									
2400K	97	96	103	98									
2700K	96	93	106	95									

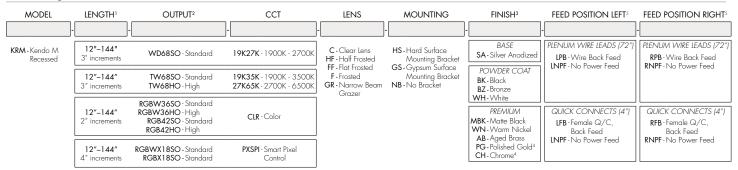
Tu	nable V	Vhite (	TW68)	
		TM	-30	
ССТ	CRI	$R_{f}$	$R_g$	R <sub>9</sub>
2700K	98	96	101	91
2900K	98	96	102	94
3500K	97	94	105	97
4100K	95	91	104	79
4400K	97	91	101	97
6500K	92	88	97	64

	RGBW	(3000	OK)	
_		TM	-30	
Таре	CRI	$R_{f}$	$R_g$	R <sub>9</sub>
RGBW36	95	93	106	84
PGRWX18	93	91	99	64

T	W68
ССТ	Multiplier
27K - 65K	1.00
19K - 35K	0.78

Do	ominant Wave	elength
Color	RGB42/ RGBW36	RGBX18/ RGBWX18
Red	620nm	621nm
Green	525nm	519nm
Blue	467nm	465nm

## **Ordering Code**

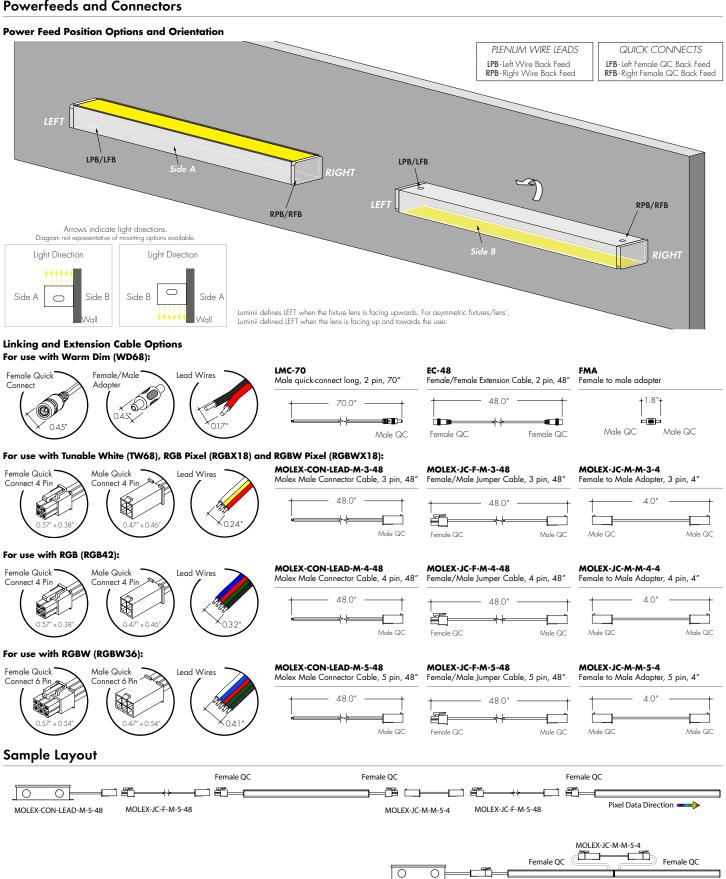


Custom lengths and increments are available, please consult Inside Sales with specific request. Warm Dim and Tunable White options can be used to comply with Title 24 JA8 at max brightness depending on Lens selection, see multiplier charts to calculate specific efficacy.

<sup>3 -</sup> Non Base finishes may have extended lead times. Custom RALs are available, please consult Inside Sales with specific request.
4 - Polished Gold finishes and Chrome finishes have a maximum fixture length of 96°
5 - LNFF - RNFF is not a valid configuration option



## **Powerfeeds and Connectors**

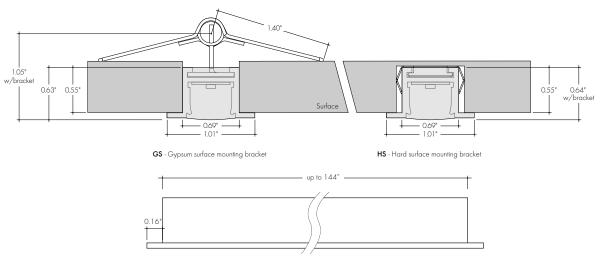


MOLEX-CON-LEAD-M-5-48

Back feed shown




#### **Product Dimensions**



Note: Spring Bracket minimum ceiling thickness is 3/8", maximum ceiling thickness for drywall is 5/8".

## **Finish Options**

- Finish options are available in a wide variety, allowing for complete customization of style and aesthetic.
- Non Base finishes may have extended lead times and price adder.
- Polished Gold and Chrome finishes have a maximum fixture length of 96".
- Custom RALs are available, please consult Inside Sales with specific request.





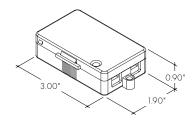
## **Light Transmission and Dotting**

										Lens/A	ccessory	,								
Output Options		Clea	r Lens		F	lalf-Fro	sted Ler	ns	Narro	w Bear	n Graze	r Lens	F	lat Fros	ted Ler	ıs		Froste	ed Lens	
Dimming Level	100%	50%	10%	1%	100%	50%	10%	1%	100%	50%	10%	1%	100%	50%	10%	1%	100%	50%	10%	1%
WD68SO	CD	CD	CD	CD	CD	CD	CD	CD	CD	CD	CD	CD	ND	ND	SD	CD	ND	ND	ND	ND
TW68SO (All On)	CD	CD	CD	CD	CD	CD	CD	CD	CD	CD	CD	CD	ND	ND	ND	ND	ND	ND	ND	ND
TW68SO (1-Channel)	CD	CD	CD	CD	CD	CD	CD	CD	CD	CD	CD	CD	CD	CD	CD	CD	ND	ND	ND	ND
TW68HO (All On)	CD	CD	CD	CD	CD	CD	CD	CD	CD	CD	CD	CD	ND	ND	ND	ND	ND	ND	ND	ND
TW68HO (1-Channel)	CD	CD	CD	CD	CD	CD	CD	CD	CD	CD	CD	CD	CD	CD	CD	CD	ND	ND	ND	ND
RGBW36SO	CD	CD	CD	CD	CD	CD	CD	CD	CD	CD	CD	CD	ND	ND	ND	ND	ND	ND	ND	ND
RGBW36HO	CD	CD	CD	CD	CD	CD	CD	CD	CD	CD	CD	CD	ND	ND	ND	ND	ND	ND	ND	ND
RGB42SO	CD	CD	CD	CD	CD	CD	CD	CD	CD	CD	CD	CD	ND	ND	ND	ND	ND	ND	ND	ND
RGB42HO	CD	CD	CD	CD	CD	CD	CD	CD	CD	CD	CD	CD	ND	ND	ND	ND	ND	ND	ND	ND
RGBWX18SO	CD	CD	CD	CD	CD	CD	CD	CD	CD	CD	CD	CD	CD	CD	CD	CD	CD	CD	CD	CD
RGBX18SO	CD	CD	CD	CD	CD	CD	CD	CD	CD	CD	CD	CD	CD	CD	CD	CD	CD	CD	CD	CD
Transmission Percentage		100% 83% 69% 6									63	3%			5.5	5%				



## **Accessory Options**

# **LVSP-4T-BK**Low Voltage, 4 Terminal Splice Box, Black



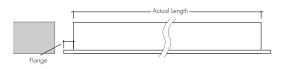


Tested at Full Power with PS-UNI Series power supplies.

Standard Nominal Lengths offered provide minimal shadowing. For alternate lengths, please consult Inside Sales with specific request.

#### Warm Dim (WD68)

		Watts			Watts			Watts			Watts
Nominal Length (in)	Actual Length	so	Nominal Length (in)	Actual Length	so	Nominal Length (in)	Actual Length	SO	Nominal Length (in)	Actual Length	so
12	10 11/16	4.6	47	-	_	82	_	_	117	116 8/16	47.5
13	-	-	48	47 10/16	21.0	83	82 1/16	34.8	118	-	_
14	13 3/16	5.8	49	-	-	84	-	_	119	119	48.3
15	-	_	50	-	_	85	84 9/16	35.7	120	-	_
16	15 10/16	6.9	51	50 1/16	22.0	86	_	-	121	_	_
17	-	_	52	-	_	87	87	36.7	122	121 <i>7</i> /16	49.1
18	-	_	53	52 9/16	23.0	88	-	-	123	-	_
19	18 2/16	8.0	54	-	_	89	-	_	124	123 15/16	49.9
20	-	_	55	_	-	90	89 <i>7</i> /16	37.6	125	-	_
21	20 9/16	9.1	56	55	24.1	91	-	-	126	-	
22	-	_	57	_	_	92	91 15/16	38.6	127	126 6/16	50.6
23	-	_	58	57 8/16	25.1	93	_	_	128	-	
24	23	10.2	59	-	_	94	-	_	129	128 13/16	51.5
25	-	_	60	59 15/16	26.1	95	94 6/16	39.6	130	-	
26	25 8/16	11.3	61	-	_	96	-	-	131	-	
27	-	_	62	-	_	97	96 13/16	40.5	132	131 5/16	52.5
28	27 15/16	12.3	63	62 6/16	27.1	98	-	-	133	-	_
29	ı	_	64	-	_	99	-	-	134	133 12/16	53.3
30	-	_	65	64 14/16	28.0	100	99 5/16	41.4	135	-	_
31	30 6/16	13.4	66	ı	_	101	ı	-	136	-	_
32	-	_	67	-	_	102	101 12/16	42.2	13 <i>7</i>	136 3/16	54.2
33	32 14/16	14.5	68	67 5/16	29.0	103	-	_	138	-	
34	-	_	69	-	_	104	-	_	139	138 11/16	54.8
35	-	-	70	69 12/16	30.0	105	104 4/16	43.0	140	-	
36	35 5/16	15.6	<i>7</i> 1	_	_	106	_	_	141	-	_
37	-	_	72	-	_	107	106 11/16	43.9	142	141 2/16	55.4
38	37 13/16	16.7	73	72 4/16	30.9	108	-	_	143	-	
39	-	_	74	-	_	109	-	-	144	143 9/16	56.2
40	-	-	75	74 11/16	32.0	110	109 2/16	44.8	_		
41	40 4/16	1 <i>7</i> .8	76	-	_	111	-	_	_		
42	-		77	_	_	112	111 10/16	45.8			
43	42 11/16	18.9	78	77 2/16	33.1	113	-	_			
44	-	-	79	-	-	114	_	-			
45	-	_	80	79 10/16	33.9	115	114 1/16	46.6			
46	45 3/16	20.0	81	-	-	116	-	-			



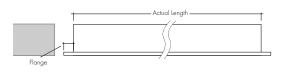


Tested at Full Power with PS-UNI Series power supplies.

Standard Nominal Lengths offered provide minimal shadowing. For alternate lengths, please consult Inside Sales with specific request.

#### Tunable White (TW68)

Nominal	A stred to south	w	atts	Nominal	A stored I so with	W	atts	Nominal	A -t11	W	atts	Nominal	A -t	W	atts
Length (in)	Actual Length	so	но	Length (in)	Actual Length	SO	НО	Length (in)	Actual Length	SO	НО	Length (in)	Actual Length	so	НО
12	10 11/16	4.6	5.9	47	_	_	_	82	_	_	_	117	116 8/16	41.5	50.8
13	-	-	_	48	47 10/16	18.3	23.1	83	82 1/16	29.9	37.3	118	-	_	_
14	13 3/16	4.6	5.9	49	-	_	_	84	-	_	_	119	119	41.9	51.5
15	-	_	_	50	-	_	_	85	84 9/16	30.5	38.5	120	-	_	_
16	15 10/16	5.9	7.4	51	50 1/16	19.0	24.0	86	-	_	-	121	-	_	_
17	-	_	_	52	_	_	-	87	87	31.4	39.5	122	121 7/16	42.7	52.5
18	_	_	_	53	52 9/16	20.0	25.4	88	_	_		123	-	_	_
19	18 2/16	6.7	8.4	54	-	_	_	89	_	_	_	124	123 14/16	43.3	53.0
20	_	_	_	55	_	_	_	90	89 <i>7</i> /16	32.7	40.9	125	-	_	_
21	20 9/16	7.9	9.8	56	55	20.7	26.3	91	_	_	-	126	-	_	-
22	-	_	_	57	-	_	_	92	91 15/16	33.6	41.8	127	126 6/16	44.0	53.5
23	-	_	_	58	57 8/16	21.8	27.7	93	_	_	-	128	-	_	-
24	23	8.7	10.8	59	-	_	_	94	-	_	-	129	128 13/16	45.0	54.3
25	-	_	-	60	59 15/16	22.5	28.6	95	94 6/16	34.9	43.3	130	-	-	-
26	25 8/16	9.8	12.3	61	-	_	-	96	_	_	-	131	-	_	-
27	-	_	-	62	-	_	-	97	96 13/16	35.8	44.2	132	131 5/16	45.6	54.8
28	27 15/16	10.6	13.3	63	62 6/16	23.7	29.8	98	_	_	_	133	-	-	-
29	_	_	_	64	-	_	_	99	_	_	_	134	133 12/16	46.5	55.7
30	-	_	-	65	64 14/16	24.6	30.6	100	99 5/16	36.4	44.8	135	-	-	-
31	30 6/16	11.8	14.8	66	-	-	_	101	-	_	-	136	-	_	_
32	-	_	_	67	-	_	_	102	101 12/16	37.4	45.7	137	136 3/16	46.8	56.3
33	32 14/16	12.6	15.8	68	67 5/16	25.4	31.3	103	-	_	-	138	-	_	_
34	-	_	_	69	-	_	_	104	_	_	-	139	138 11/16	47.3	57.4
35	-	_	_	70	69 12/16	26.7	32.4	105	104 4/16	38.0	46.3	140	-	_	_
36	35 5/16	13.4	16.8	71	-	-	-	106	-	-	-	141	-	_	_
37	-	_	_	72	-	_	_	107	106 11/16	39.0	47.2	142	141 2/16	47.6	58.1
38	37 13/16	14.5	18.3	73	72 4/16	27.6	33.1	108	-	-	-	143	-	_	_
39	-	_	_	74	-	_	_	109	-	-	-	144	143 9/16	48.1	59.1
40	-	_	_	75	74 11/16	28.4	34.3	110	109 2/16	39. <i>7</i>	47.8	_			
41	40 4/16	15.3	19.3	76	-	_	_	111	-	_	-	-			
42	-	_	-	77	-	_	-	112	111 10/16	40.3	48.9	-			
43	42 11/16	16.4	20.7	78	<i>77</i> 2/16	28.9	35.2	113	_	_	-	_			
44	-	_	-	79	-	_	_	114	-	_	-	-			
45	-	_	_	80	79 10/16	29.5	36.4	115	114 1/16	40.8	49.7	_			
46	45 3/16	17.2	21.7	81	_	-	_	116	-	_	-				



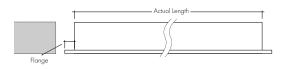


Tested at Full Power with PS-UNI Series power supplies.

Standard Nominal Lengths offered provide minimal shadowing. For alternate lengths, please consult Inside Sales with specific request.

#### RGB/RGBW (RGB42/RGBW36)

			W	atts																			
Nominal Length (in)	Actual Length	RGB	W36	RG	B42	Nominal Length (in)	Actual Length	RGB	W36	RG	B42	Nominal Length (in)	Actual Length	RGB	W36	RG	342	Nominal Length (in)	Actual Length	RGB'	W36	RGI	B42
		SO	но	SO	но	. ,		so	но	SO	но			so	но	SO	но			so	но	so	но
12	10 11/16	4.0	7.3	4.4	8.6	47	46 2/16	14.4	27.5	16.8	31.3	82	81 9/16	26.1	49.6	29.4	53.8	117	_	_	-	-	_
13	12 11/16	4.0	7.3	4.4	8.6	48	-	-	-	-	-	83	-	-	-	-	-	118	117	37.1	66.2	41.3	73.1
14	-	-	-	-	-	49	48 2/16	15.1	28.8	17.5	32.7	84	83 9/16	26.8	50.8	30.0	55.0	119	119	37.8	67.5	41.9	74.0
15	14 10/16	4.5	8.5	5.2	10.0	50	_	-	-	-	_	85	_	-	_	_	-	120	_	_	-	_	_
16	_	_	-	-	-	51	50 1/16	15.8	30.0	18.3	34.0	86	85 8/16	27.4	51.9	30.7	56.2	121	120 15/16	38.6	68.7	42.6	74.9
17	16 10/16	5.1	9.7	5.9	11.3	52	_	-	-	-	_	87	_	_	_	_	-	122	_	_	-	-	_
18	_	_	_	-	_	53	52 1/16	16.4	31.2	18.9	35.1	88	87 8/16	28.0	52.9	31.4	57.3	123	122 15/16	39.2	69.7	43.2	75.3
19	18 9/16	5.6	10.9	6.7	12.6	54	_	-	-	-	-	89	_	-	_	-	_	124	_	-	-	-	_
20	-	-	-	-	-	55	54	17.0	32.4	19.6	36.3	90	89 7/16	28.6	53.8	32.2	58.4	125	124 14/16	39.7	70.7	43.8	75.7
21	20 9/16	6.2	12.1	7.4	13.9	56	56	17.6	33.5	20.3	37.5	91	-	-	_	-	-	126	_	-	-	-	_
22	-	-	-	-	-	57	_	-	-	-	-	92	91 7/16	29.2	54.8	32.9	59.5	127	126 14/16	40.3	71.7	44.4	76.1
23	22 8/16	6.7	13.3	8.2	15.2	58	57 15/16	18.2	34.7	21.0	38.7	93	_	_	_	_	_	128	-	_	_	-	
24	_	_	-	-	-	59	_	_	_	-	_	94	93 6/16	29.9	55.8	33.6	60.5	129	128 13/16	40.8	72.8	45.0	76.6
25	24 8/16	7.3	14.5	8.9	16.6	60	59 15/16	18.9	35.9	21.7	39.8	95	_	-	_	-	-	130	_	-	-	-	_
26	-	-	-	-	_	61	_	_	_	-	-	96	95 6/16	30.2	56.3	34.0	61.1	131	130 13/16	41.4	73.8	45.6	77.0
27	26 7/16	8.0	15.7	9.6	18.0	62	61 14/16	19.5	37.1	22.4	41.1	97	_	-	-	-	-	132	-	-	-	-	_
28	-	-	-	-	_	63	-	_	-	-	-	98	97 5/16	30.8	57.2	34.7	62.2	133	132 12/16	41.9	74.8	46.3	77.4
29	28 7/16	8.6	17.0	10.4	19.4	64	63 14/16	20.2	38.4	23.2	42.4	99	-	-	_	_	_	134	_	_	-	-	_
30	-	-	-	-	-	65	-	-	-	-	-	100	99 5/16	31.3	57.9	35.4	63.4	135	134 12/16	42.5	75.5	46.8	78.1
31	30 6/16	9.3	18.2	11.1	20.7	66	65 13/16	20.8	39.7	24.0	43.7	101	-	-	-	-	_	136	_	-	-	-	_
32	_	_	-	_	-	67	_	-	-	-	-	102	101 4/16	31.9	58.6	36.0	64.7	137	136 11/16	43.1	76.3	47.3	78.8
33	32 6/16	9.7	18.8	11.5	21.4	68	67 13/16	21.5	41.0	24.7	45.1	103	-	-	-	-	-	138	-	-	-	-	_
34	-	_	_	_	_	69	_	_	_	_	_	104	103 4/16	32.4	59.3	36.7	65.9	139	138 11/16	43.7	77.0	47.8	79.6
35	34 5/16	10.3	20.0	12.2	22.8	70	69 12/16	22.1	42.3	25.5	46.4	105	-	-	_	-	-	140	_	-	-	_	_
36	-	_	-	_	-	71	_	-	_	_	_	106	105 3/16	32.9	60.0	37.3	67.2	141	140 10/16	44.3	77.7	48.3	80.3
37	36 5/16	11.0	21.3	13.0	24.2	72	71 12/16	22.8	43.5	26.3	47.8	107	-	-	_	-	_	142	_	_	-	_	_
38	_	_	_	_	-	73	_	-	_	_	-	108	107 3/16	33.5	60.7	38.0	68.4	143	142 10/16	44.9	78.5	48.8	81.0
39	38 4/16	11.7	22.5	13.7	25.6	74	73 11/16	23.5	44.8	26.9	49.0	109	_	-	_	_	_	144	_	_	_	_	_
40	_	-	-	-	-	75	_	-	-	-	-	110	109 2/16	34.0	61.4	38.6	69.7	,		•	•		
41	40 4/16	12.4	23.8	14.5	27.0	76	75 11/16	24.1	46.0	27.6	50.2	111	_	-	-	-	-	-					
42		_	-	_	-	77	-	-	-	-	-	112	111 2/16	34.8	62.6	39.3	70.5						
43	42 3/16	13.1	25.0	15.2	28.5	78	77 10/16	24.8	47.2	28.2	51.4	113	-	-	-	_	_	=					
44	_	_	-	_	_	79	_	-	-	_	-	114	113 1/16	35.6	63.8	39.9	71.4	-					
45	44 3/16	13.8	26.3	16.0	29.9	80	79 10/16	25.4	48.4	28.8	52.6	115	-	-	-	_	_	-					
46	-	-	-	-	-	81	-	-	-	-	-	116	115 1/16	36.3	65.0	40.6	72.3	-					



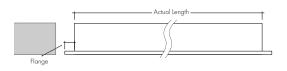


Tested at Full Power with PS-UNI Series power supplies.

Standard Nominal Lengths offered provide minimal shadowing. For alternate lengths, please consult Inside Sales with specific request.

#### PIXEL (RGBX18/RGBWX18)

		W	/atts			w	atts/			W	⁄atts			W	'atts
Nominal Length (in)	Actual Length	RGBX18	RGBWX18	Nominal Length (in)	Actual Length	RGBX18	RGBWX18	Nominal Length (in)	Actual Length	RGBX18	RGBWX18	Nominal Length (in)	Actual Length	RGBX18	RGBWX18
, ,		SO	so			so	SO	. ,		SO	so			SO	so
12	8 12/16	4.6	5.7	47	_	_	_	82	_	_	_	117	_	_	_
13	12 11/16	4.6	5.7	48	_	_	_	83	_	_	_	118	_	_	_
14	_	_	_	49	48 2/16	17.4	21.9	84	83 9/16	29.8	37.1	119	119	40.9	51.2
15	-	_	-	50	-	_	_	85	-	_	_	120	-	_	-
16	_	-	_	51	_	_	_	86	-	_	_	121	-	_	_
17	16 10/16	6.1	7.5	52	_	_	_	87	_	_	_	122	_	_	_
18	_	_		53	52 1/16	18.9	23.7	88	87 8/16	31.1	38.7	123	122 15/16	42.1	52.8
19	_	_	_	54	_	_	_	89		_	_	124	_	_	_
20	_	_		55		_	-	90		_	_	125	-		-
21	20 9/16	7.6	9.4	56	56	20.3	25.4	91	-	_	_	126	-	-	_
22	_	_	_	57	-	_	_	92	91 7/16	32.4	40.3	127	126 14/16	43.3	54.3
23	_	_		58		_	-	93		_	_	128	-		-
24	_	_		59		_	-	94		_	_	129	-		_
25	24 8/16	9.1	11.3	60	59 15/16	21.7	27.1	95		_	_	130	-		_
26	_	-	_	61	_	-	_	96	95 6/16	33.4	41.6	131	130 13/16	44.5	55.9
27	_	_	_	62		_	-	97		_	_	132	-		_
28	_	_	_	63		-	_	98		-	_	133	-	_	-
29	28 7/16	10.6	13.2	64	63 14/16	23.0	28.8	99		_	_	134	-		_
30	-	_	_	65	-	-	_	100	99 5/16	34.6	43.2	135	134 12/16	45.7	57.4
31	-	_		66		_	-	101		_	_	136	-	_	_
32	-	_	_	67	-	-	_	102		-	_	137	-	_	-
33	32 6/16	11 <i>.7</i>	14.6	68	67 13/16	24.4	30.5	103	-	_	-	138	-	_	-
34	_	_		69		_	-	104	103 4/16	35.9	44.8	139	138 11/16	46.9	58.9
35	-	_	_	70	-	_	_	105		-	_	140	-	_	-
36	-	_		71		_	-	106		_	_	141	-	_	_
37	36 5/16	13.1	16.5	72	71 12/16	25.8	32.3	107		_	_	142	-		-
38	_	_		73		_	-	108	107 3/16	37.2	46.4	143	142 10/16	48.0	60.4
39	_	_	_	74	_	_	_	109		_	_	144	_	_	_
40	_	_	_	75	-	_	-	110		-	-				
41	40 4/16	14.6	18.3	76	<i>75</i> 11/16	27.1	33.9	111		_	-				
42	_	-	-	77	-	_	_	112	111 2/16	38.4	48.0	_			
43	_	-	_	78	-	_	_	113	-	_	-				
44	_	_	_	79	_	_	_	114	_	_	_	-			
45	44 3/16	16.0	20.1	80	79 10/16	28.4	35.5	115	-	_	-	_			
46	-	-	_	81	_	-	_	116	115 1/16	39.7	49.6				





## **Voltage Drop Calculator**

The below chart assumes nominal voltage of 24 Volts and a Voltage Drop Allowance of 3% through the wire

Wattage [W]	Maximum Wire Length From Power Supply to Start of Run [ft]							
	12 AWG	14 AWG	16 AWG	18 AWG	20 AWG	22 AWG	24 AWG	
5	1088.2	684.4	430.3	270.6	170.2	107.1	67.3	
10	544.1	342.2	215.1	135.3	85.1	53.5	33.7	
15	362.7	228.1	143.4	90.2	56.7	35.7	22.4	
20	272.0	171.1	107.6	67.7	42.6	26.8	16.8	
25	217.6	136.9	86.1	54.1	34.0	21.4	13.5	
30	181.4	114.1	71.7	45.1	28.4	17.8	11.2	
35	155.5	97.8	61.5	38.7	24.3	15.3	9.6	
40	136.0	85.5	53.8	33.8	21.3	13.4	8.4	
45	120.9	76.0	47.8	30.1	18.9	11.9	7.5	
50	108.8	68.4	43.0	27.1	17.0	10.7	6.7	
55	98.9	62.2	39.1	24.6	15.5	9.7	6.1	
60	90.7	57.0	35.9	22.6	14.2	8.9	5.6	
65	83.7	52.6	33.1	20.8	13.1	8.2	5.2	
70	77.7	48.9	30.7	19.3	12.2	7.6	4.8	
75	72.5	45.6	28.7	18.0	11.3	7.1	4.5	
80	68.0	42.8	26.9	16.9	10.6	6.7	4.2	
85	64.0	40.3	25.3	15.9	10.0	6.3	4.0	
90	60.5	38.0	23.9	15.0	9.5	5.9	3.7	
96	56.7	35.6	22.4	14.1	8.9	5.6	3.5	

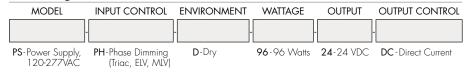


## **Power Supplies**

See fixture and power supply instructions & spec sheet for wiring information. Dimming possible in select models - view Luminii website for list of compatible dimmers.

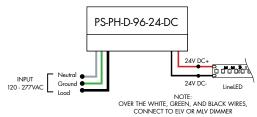
### For use with Warm Dim, WD68

## Ordering Code Phase Dimming Power Supply 1% 120VAC - 277VAC



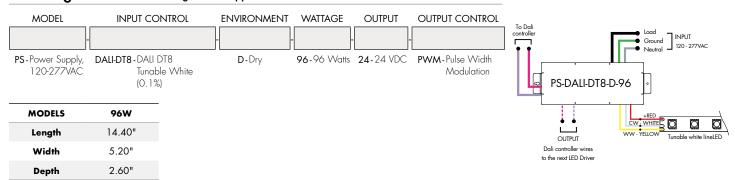


MODELS	96W
Length	8.25"
Width	4.10"
Depth	1.56"

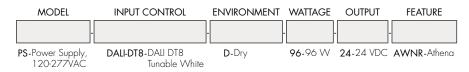


## For use with Tunable White, TW68

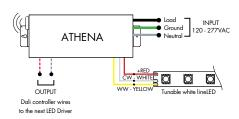
## Ordering Code DALI2 Dimming Power Supplies 0.1% 120VAC - 277VAC



#### Athena DALI2-DT8 LED Driver



MODELS	96W	
Length	14.40"	
Width	5.20"	
Depth	2.60"	



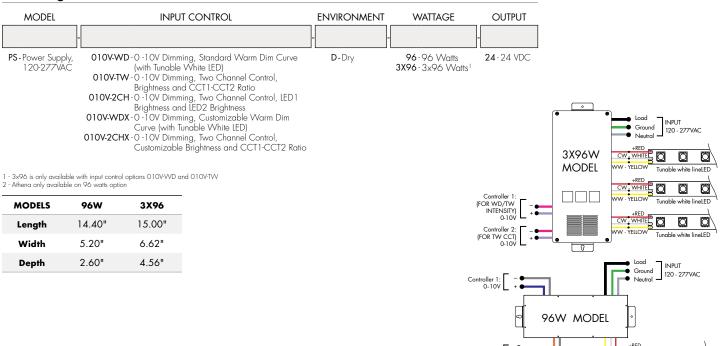


## **Power Supplies**

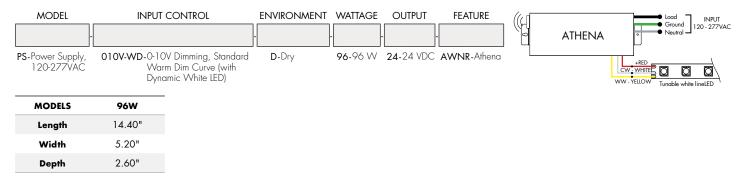
See fixture and power supply instructions & spec sheet for wiring information. Dimming possible in select models - view Luminii website for list of compatible dimmers.

#### For use with Tunable White, TW68

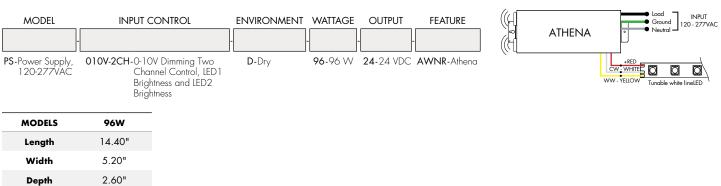
## Ordering Code VintageDim® 0 - 10V Dimming Power Supplies 120VAC - 277VAC



#### Athena 0-10V Warm Dim LED Driver



#### Athena 0-10V Two Channel LED Driver



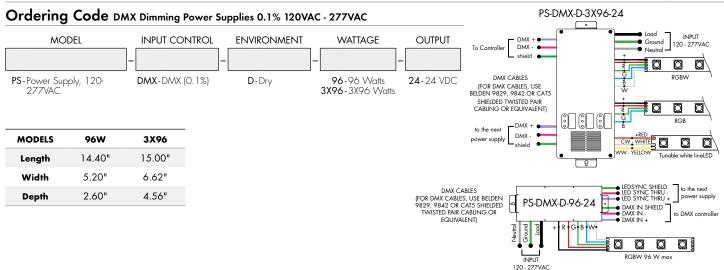


## **Power Supplies**

See fixture and power supply instructions & spec sheet for wiring information. Dimming possible in select models - view Luminii website for list of compatible dimmers.

### For use with RGB/RGBW, RGB42/RGBW36 or with Tunable White, TW68

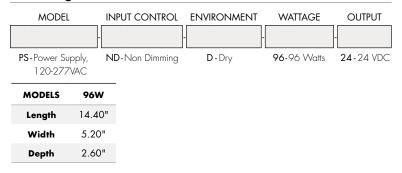
Requires Controller

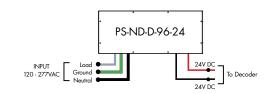


## For use with RGB/RGBW/Pixel, RGB42/RGBW36/RGBX18/RGBWX18

Requires Controller and Decoder

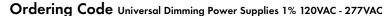


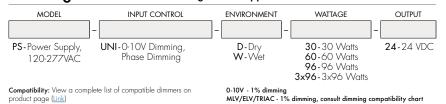




## For use with RGB/RGBW/Pixel, RGB42/RGBW36/RGBX18/RGBWX18

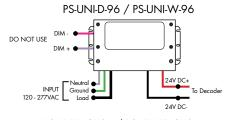
Requires Controller and Decoder



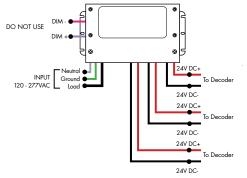


MODELS	PS-UNI-W-30W	PS-UNI-W-60W	PS-UNI-W-96W	PS-UNI-W-3X96W
Length	6.50"	7.40"	8.66"	11.85"
Width	3.73"	3.73"	3.73"	4.32"
Depth	1.61"	1.61"	1.61"	1.81"

MODELS	PS-UNI-D-30W	PS-UNI-D-60W	PS-UNI-D-96W	PS-UNI-D-3X96W
Length	8.77"	8.77"	8.11"	9.94"
Width	4.27"	4.27"	5.60"	7.61"
Depth	1.83"	1.83″	1.83"	2.02"



### PS-UNI-D-3X96 / PS-UNI-W-3X96





## **Controllers and Decoders**

### For use with Tunable White Power Supplies



MODEL

DTW-MC

DTW-MC - Tunable White controller

Tunable White wall-mount controller controls lighting fixtures, wireless control of TW lighting fixture. Fits in any standard US switch box. Includes all the outputs in the back of the controller.

#### **Features**

- Switch & dimming control function, control range
- Smooth transition between light levels.
- Separately operate dimming and color temperature functions.
- Able to control 1 zone with endless receivers. Each receiver can maximally be controlled by 8
- Power, temperature color and dimming functions operated by push button after receivers are connected.

#### **Operating Voltage**

3V DC battery

#### **Color Parameters**

- Brightness
- Saturation
- Fading



6 color scenes

DMX Control

**Features** 

• 1 zone

• Touch Sensitive Glass Surface

control 1 zone with endless decoders.

• Dimming and Speed Control

Memory Function

• Easily Fits Standard US Switch Boxes

#### **Operating Voltage**

12 - 24V DC

#### **Color Parameters**

- Brightness
- Saturation
- · Primary colors
- Fading
- Color changing speed



TW-DMX - DMX controller



**MODEL** 

SLD-DIMTW

SLD-DIMTW - Tunable white LED dimming module

The SLD DimTW is a constant voltage warm dimming LED dimming module. The unique dimming module accepts 0-10V control and mimics a smooth, incandescent dimming curve.

Tunable White DMX wall-mount controller is a fully touch sensitive controller designed in accordance with standard protocol DMX512. Offers fast and accurate color temperature adjustment and brightness dimming of natural white, warm white and cold white. Designed with a touch color wheel, the DMX512 controller can adjust color temperature and brightness for all white LEDs smoothly and accurately. The DMX controller can

#### **Features**

- Flicker free 0-100% dimming
- High efficiency up to 97%
- High precision dimming ratio:>1:1000
- Fully isolated plastic housing
- Comply with EN55015 and FCC part 15 without additional input filter and capacitors
- · compact size, high reliability
- 3 years warranty

#### **Operating Voltage**

8-48 VDC



## **Controllers and Decoders**

### For use with Tunable White, RGB/RGBW Power Supplies



The RGBW receiver is easily paired with controller by the click of a button. Receiver can be reset to factory settings at any time.

Each receiver can store one static RGB color, one color sequence, and one brightness setting for the white LED strip. Receivers assigned to the same scene within the same zone will have the same LED static color and color sequence.

Operating Voltage 12-36 VDC

**Power Capacity** up to 96W at 24V

**Operating Temperature Range** from -4°F to +122°F in case

MODEL

RGBW-RC-R

RGBW-RC-R - RGBW receiver



Extends identical signal when connected in series to an RGBW LED control system. The RGBW signal repeater works with Luminii RGB and RGBW controllers, receivers, and decoders.

RGBW signal can be extended indefinitely when adequate power supply (not included) is connected to the system.

**Operating Voltage** 

12-36 VDC

**Power Capacity** up to 96W at 24V

Operating Temperature Range from -4°F to +122°F in case

MODEL

RGBW-SR

RGBW-SR - RGBW signal repeater



Translates controller DMX512 programs for RGB and white LED strips.

Unique DMX address for the decoder can be set easily and displayed by the numeric display on the case. Changing and resetting the DMX address requires manual input.

Use power repeater to expand output.

**Operating Voltage** 

12-36 VDC

**Power Capacity** 

up to 96W at 24V

**Operating Temperature Range** 

from -4°F to +122°F in case

MODEL

DDMX-RGBW

DDMX-RGBW - DMX decoder

14 | 16



## **Controllers and Decoders**

### For use with RGB/RGBW Power Supplies



MODEL

RGBW-MC3

RGBW-MC3-4-zone RGBW controller

Easy to operate wireless interface suitable for static or color changing scenes. Control 4 different color zones separately or at the same time. RGBW receiver (RGBW-RC-R) required for operation. Assign multiple receivers per zone to cover a large area.

Color wheel enables highly stable and sensitive color control functionality. Create your own color changing sequences with ease and flexibility.

#### Power

qty 3 AAA batteries

#### Scenes

up to 4 unique zones

## Signal

Wireless (RF)

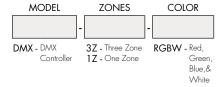
#### **Energy Saving**

Deactivates after 10 seconds of inactivity

#### **Color Parameters**

- Brightness
- Saturation
- Primary colors
- Speed of color changing sequence
- Fadina





DMX /Wireless RGB-W wall-mount controller controls DMX lighting fixtures, wireless control of RGB-W lighting fixture or use both simultaneously. Fits in any standard US switch box. Includes all the outputs in the back of the controller.

Control brightness levels with a single touch, personalize and memorize 3 different scenes, and even create 3 variations of white.

#### **Features**

- 2 in 1 in-Wall Controller: DMX Control or Wireless RGB-W
- 65,000 Color Options, Dimming and Speed Control
- · Memory Function
- 50 Foot Wireless Range
- Easily Fits Standard US Switch Boxes
- Touch Sensitive Glass Surface
- Includes 10 Built in Programs, or Create and Play Your Own

#### **Operating Voltage**

12 - 24V DC

## Color Parameters

- Brightness
- Saturation
- · Primary colors
- Fading
- Color changing speed

#### For use with Tunable White, RGB/RGBW, Pixel Power Supplies



MODEL

TSDMX-E

TSDMX-E - Touchscreen DMX controller

Programmable advanced DMX512 lighting controller featuring a touch-screen interface. Operates as stand alone controller or integrated with most architectural lighting control systems. Can controller endless DMX512 enabled devices.

Mounts to standard single or dual gang wall box with the included power supply inside the junction box. Terminal block design for power and data connections.

#### Features

- Sleek glass design which sits 0.43" from the wall
- Graphical color display to show selected environment
- Color/dimmer/speed palette
- Color temperature mixing
- Touch sensitive buttons. No mechanical parts
- Touch sensitive wheel allows for accurate color selection
- Multi-zone microSD memory
- Multi-room control with 500 scenes, 10 zones
- 1024 DMX channels. Control 340 RGB fixtures
- USB & Ethernet connectivity for programming and control

### **Power Supply**

7 VDC (included)

#### Programmability

PC, Mac, Tablet, Smartphone

#### **Output Signal**

DMX512 (1024 channels)

## **Color Parameters**

- Brightness
- Saturation
- Speed of color changing sequence
- Fading / dimming / brightness

The SR-DMX-SPI is a smart LED pixel decoder that controls RGB/RGBW pixel LED strips with SPI signal. Designed with an OLED backlit panel, the pixel controller allows for easy configuration of most settings. Four push buttons are available for control of the LED functions.



## **Controllers and Decoders**

## For use with Pixel Power Supplies



Features

\*For pixel only.

-  $2\ \text{in}\ 1\ \text{in-Wall}$  Controller: DMX Control or Wireless RGB-W

• SPI signal output for RGB/RGBW pixel light control

• DMX512 controllable and RF/WIFI remote controllable

 Capable of addressing up to 1020 RGB pixels & 765 RGBW pixels

OLED panel allows for easy configuration

**Operating Voltage** 

12 - 36V DC

**Power capacity** 

up to 96W at 24V

Operating temperature range

from -4°F to +122°F in case

#### MODEL

SR-DMX-SPI

SR-DMX-SPI - Smart Pixel Decoder

## For use with Tunable White, RGB/RGBW Power Supplies



DMX512 decoder with RDM functionality features 5 PWM output channels with common anode. High PWM output frequency range allows the product to be used in HD video conferencing spaces.

All DMX products to be installed per DMX512 Standard.

#### Power

96 Watt

#### Inputs

RJ45, XLR-5Pin, Terminal Block

#### **DMX Channels**

1 to 5 settable

**PWM Output Resolution Ratio** 

8 or 16 bit

#### **PWM Output Frequency**

500Hz - 30KHz

## **Output Dimming Curve Gamma Value**

0.1 ~ 9.9

MODEL

## DDMX-5CH-RDM-PRO

DDMX-5CH-RDM-PRO-DMX512 Decoder

RGBW-WI-R creates a local network that enables any electronic device (phone, tablet, etc.) to control the RGB/W strip connected to a RGBW-RC-R receiver.

The control functions are achieved through a free application download for Android and iOS devices called REALCOLOR.



Operating Voltage

12-36 VDC

Power Supply
Pl-130-24 (included)

Operating Temperature Range from -4°F to +122°F in case

MODEL

RGBW-WI-R

RGBW-WI-R - WIFI generator