Linear Illumination System



Features



- 24VDC Class 2 fixtures made to order up to 144". Fixtures can be linked up to 32' depending on output
- Suitable for grazer, surface mount, architectural reveals, handrail, and accent lighting applications.
- Approved for closet/storage space installation per NEC 410.16(A) (3) and 410.16(C)(5) on outputs 5.7 W/ft or less
- Class two listed for damp locations.
- Dot free even illumination with frosted lens
- Proprietary strong bond solder method handles up to 50 lbs of pull force on wire leads and connectors.

- Warm Dim follows the incandescent dimming curve and is compatible with MLV, ELV, and Incandescent dimmers.
- Tunable White allows individual control of CCT and output, can be paired with Vintage Dim power supply for warm dim effect
- RGB offers balanced output across the color gamut and a true white with RGBW
- Smart Pixel allows for infinite color combinations with cascading and chasing effects
- Average Life (L70): 50,000hrs
- 7 year warranty











Finish Options (see page 3 for additional information)

	tion (see page o tel adamena internation)								
Base	Silver Anodized								
Powder Coat	Black Bronze White								
Premium	Matte Black Warm Nickel Aged Brass Polished Gold Chrome								









Technical Information

TYPE	Warm Dim Tunable White		RG	BW	R	GB	Pixel		
OUTPUT OPTIONS	WD68SO (19K-27K)	TW68SO (27K-65K)	TW68HO (27K-65K)	RGBW36SO	RGBW36HO	RGB42SO	RGB42HO	RGBWX18SO	RGBX18SO
Lumens Output (all channels full on)	197 lm/ft	238 lm/ft	286 lm/ft	119 lm/ft	198 lm/ft	119 lm/ft	175 lm/ft	144 lm/ft	95 lm/ft
Average Power Consumption (for a 4' section)	5.4 W/ft	4.6 W/ft	5.6 W/ft	4 W/ft	7.6 W/ft	4.5 W/ft	8.3 W/ft	5.7 W/ft	4.5 W/ft
Efficacy	36 lm/W	52 lm/W	51 lm/W	30 lm/W	26 lm/W	26 lm/W	21 lm/W	25 lm/W	21 lm/W
Max Run Length (in series)	20 ft	32 ft	32 ft	26 ft	13 ft	28 ft	13 ft	20 ft	30 ft
Ambient Operating Temperature Range*	-5°F - 125°F (-20°C - 50°C)		-5°F - 125°F (-20°C - 50°C)		-5°F - 105°F (-20°C - 40°C)	-5°F - 125°F (-20°C - 50°C)	-5°F - 95°F (-20°C - 35°C)	-5°F - (- 20°C	125°F - 50°C)
Control/Dimming Protocol	MLV, ELV, Inc.	0-10\	/, DMX		D/	ΛX		SPI Protocol UCS 2904	SPI Protocol UCS 2903

^{*}Max Ambient Temperature to maintain L70 of 50k+ hours in normal mounting conditions for the fixture. Exceeding Max Ambient Temperature may result in decreased life/output. Consult Technical Support for specific inquiries

'	Warm [Dim (W	D68)	
		TM	-30	
ССТ	CRI	R_{f}	R_g	R9
1900K	96	92	96	94
2400K	97	96	103	98
2700K	96	03	106	05

Tu	nable V	Vhite (TW68)	
		TM	-30	
ССТ	CRI	Rf	R_g	R9
2700K	98	96	101	91
2900K	98	96	102	94
3500K	97	94	105	97
4100K	95	91	104	79
4400K	97	91	101	97
6500K	92	88	97	64

CRI	R_{f}	R_g	R9
95	93	106	84
93	91	99	64
	CRI 95	CRI R _f 95 93	95 93 106

RGBW (3000K)

1	86W	
ССТ	Multi	plier
27K - 65K	1.0	00

Dominant	Wavelength
----------	------------

Color	RGB42/ RGBW36	RGBX18/ RGBWX18
Red	620nm	621nm
Green	525nm	519nm
Blue	467nm	465nm

Ordering Code

MODEL	LENGTH1	OUTPUT ²	CCT	LENS	MOUNTING	FINISH ³	FEED POSITION LEFT ⁵	FEED POSITION RIGHT ⁵	ACCESSORIES
-			-	-	-	-	-	-	-
KM-Kendo M	12"-144" 3" increments	WD68SO - Standard	19K27K-1900K-2700K	GR-Narrow Beam Grazer	FC-Fixed Clip A-Adjustable Hinge	BASE SA-Silver Anodized	WIRE LEADS (72") LWE-Wire End Feed LWB-Wire Back Feed	WIRE LEADS (72") RWE-Wire End Feed RWB-Wire Back Feed	N/A, leave blank BLS-Blade louver,
	12"-144" 3" increments	TW68SO-Standard TW68HO-High	19K35K - 1900K- 3500K 27K65K - 2700K- 6500K		Mounting FC45-Fixed Clip, 45° MAG-Magnetic	POVVDER COAT BK-Black BZ-Bronze	LWSA-Wire Side A Feed LWSB-Wire Side B Feed LNPF-No Power Feed	RWSA-Wire Side A Feed RWSB-Wire Side B Feed RNPF-No Power Feed	Silver BLBK - Blade louver, Black
	12"-144" 2" increments	RGBW36SO-Standard RGBW36HO-High RGB42SO-Standard RGB42HO-High	CIP-Color			PREMIUM MBK-Matte Black WN-Warm Nickel	QUICK CONNECTS (4") LFE-Female Q/C, End Feed LFB-Female Q/C, Back Feed	QUICK CONNECTS (4") RFE-Female Q/C, End Feed RFB-Female Q/C, Back Feed	BLWH - Blade louver, White GSS - Glare shield, Silver GSBK - Glare shield,
	12"-144" 4" increments	RGBWX18SO-Standard RGBX18SO-Standard				AB-Aged Brass PG-Polished Gold ⁴ CH-Chrome ⁴	LFSA-Female Q/C, Side A Feed LFSB-Female Q/C, Side B Feed	RFSA-Female Q/C, Side A Feed RFSB-Female Q/C, Side B Feed	Black GSWH-Glare shield, White
							LNPF - No Power Feed	RNPF-No Power Feed	

*LUMINII RESERVES THE RIGHTS TO CHANGE SPECIFICATION & INSTRUCTION WITHOUT NOTICE

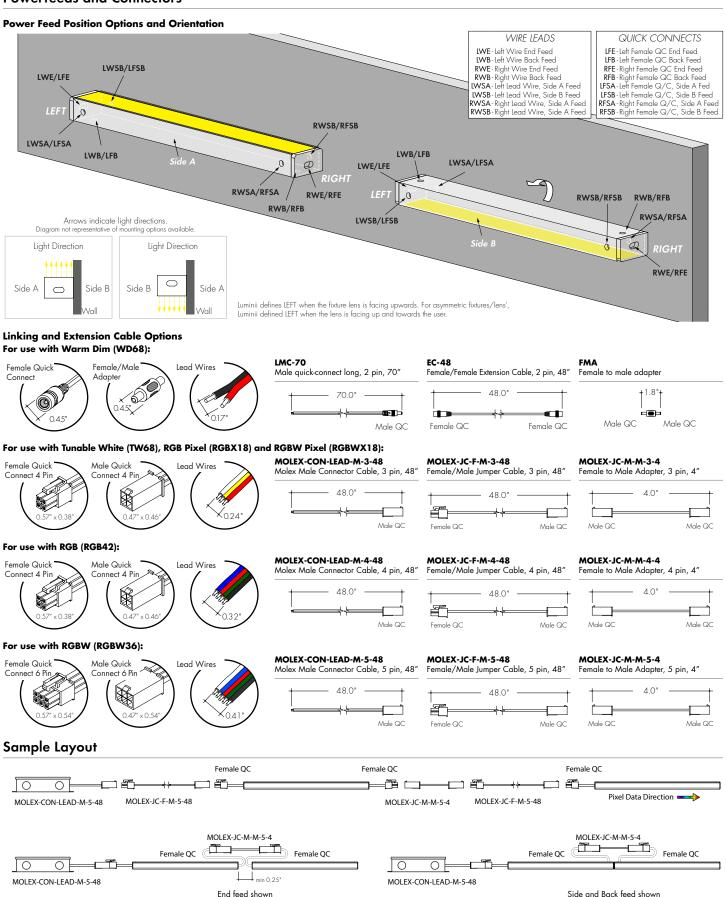
Custom lengths and increments are available, please consult Inside Sales with specific request.
 Warm Dim and Tunable White options can be used to comply with Title 24 JA8 at max brightness depending on Lens selection, see multiplier charts to calculate specific efficacy.

^{3 -} Non Base finishes may have extended lead times. Custom RALs are available, please consult Inside Sales with specific request 4 - Polished Gold finishes and Chrome finishes have a maximum fixture length of 96°.

5 - LNPF - RNPF is not a valid configuration option

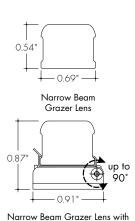


Powerfeeds and Connectors

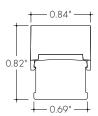




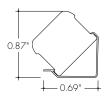
Product Dimensions



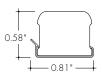
Adjustable Hinged Bracket



Narrow Beam Grazer Lens with Blade Louver or Glare Shield Accesory



Narrow Beam Grazer Lens with 45° Mounting Bracket



Narrow Beam Grazer Lens with Fixed Mounting Bracket



Narrow Beam Grazer Lens with Magnetic Fixed Mounting Bracket

Finish Options

- Finish options are available in a wide variety, allowing for complete customization of style and aesthetic.
- Non Base finishes may have extended lead times and price adder.
- Polished Gold and Chrome finishes have a maximum fixture length of 96".
- Custom RALs are available, please consult Inside Sales with specific request.






Light Transmission and Dotting

Lens/Accessory

Output Options	Narı	row Bean	n Grazer	Lens	Grazer	Grazer Lens, White Glare Shield				Grazer Lens, White Blade Louver			
Dimming Level	100%	50%	10%	1%	100%	50%	10%	1%	100%	50%	10%	1%	
WD68SO	CD	CD	CD	CD	CD	CD	CD	CD	CD	CD	CD	CD	
TW68SO (All On)	CD	CD	CD	CD	CD	CD	CD	CD	CD	CD	CD	CD	
TW68SO (1-Channel)	CD	CD	CD	CD	CD	CD	CD	CD	CD	CD	CD	CD	
TW68HO (All On)	CD	CD	CD	CD	CD	CD	CD	CD	CD	CD	CD	CD	
TW68HO (1-Channel)	CD	CD	CD	CD	CD	CD	CD	CD	CD	CD	CD	CD	
RGBW36SO	CD	CD	CD	CD	CD	CD	CD	CD	CD	CD	CD	CD	
RGBW36HO	CD	CD	CD	CD	CD	CD	CD	CD	CD	CD	CD	CD	
RGB42SO	CD	CD	CD	CD	CD	CD	CD	CD	CD	CD	CD	CD	
RGB42HO	CD	CD	CD	CD	CD	CD	CD	CD	CD	CD	CD	CD	
RGBWX18SO	CD	CD	CD	CD	CD	CD	CD	CD	CD	CD	CD	CD	
RGBX18SO	CD	CD	CD	CD	CD	CD	CD	CD	CD	CD	CD	CD	
Transmission Percentage	le 100%					88	3%			67	7%		



Accessory Options

LV-GS-KMSC-24-XX

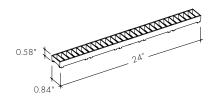
Glare Shield reduces glare at high angle, field cuttable. Also available with complete fixture, use ordering code -GSXX

0.58" 2A"

ХХ	Color
WH	White
BK	Black
SL	Sllver

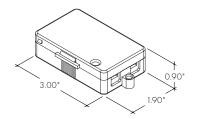
LV-BL-KMSC-24-XX

Blade Louver reduces glare at high angle in two directions Also available with complete fixture, use ordering code -BLXX



LVSP-4T-BK

Low Voltage, 4 Terminal Splice Box, Black





Tested at Full Power with PS-UNI Series power supplies.

*For Back Feed add 4/16" (1/4") to Actual Length. Standard Nominal Lengths offered provide minimal shadowing. For alternate lengths, please consult Inside Sales with specific request.

Warm Dim (WD68)

Nominal Length (in)	End and Side Feed Actual Length*	Watts	Nominal Length (in)	End and Side Feed Actual Length*	Watts	Nominal Length (in)	End and Side Feed Actual Length*	Watts SO	Nominal Length (in)	End and Side Feed Actual Length*	Watts
12	10 7/16	4.6	47	_	_	82	81 13/16	34.8	117	116 4/16	47.5
13	12 15/16	5.8	48	47 6/16	21.0	83	-	_	118	_	_
14	_	_	49	_	_	84	_	_	119	118 12/16	48.3
15	_	_	50	49 13/16	22.0	85	84 5/16	35.7	120	-	_
16	15 6/16	6.9	51	_	_	86	_	_	121	-	_
17	_	_	52	-	_	87	86 12/16	36.7	122	121 3/16	49.1
18	17 14/16	8.0	53	52 5/16	23.0	88	-	_	123	-	_
19	_	_	54	_	_	89	-	_	124	123 11/16	49.9
20	_	-	55	54 12/16	24.1	90	89 3/16	37.6	125	-	_
21	20 5/16	9.1	56	-	_	91	-	_	126	-	_
22	_	_	57	_	-	92	91 11/16	38.6	127	126 2/16	50.6
23	22 12/16	10.2	58	57 4/16	25.1	93	-	_	128	_	_
24	_	_	59	_	_	94	-	_	129	128 9/16	51.5
25	_	_	60	59 11/16	26.1	95	94 2/16	39.6	130	-	_
26	25 4/16	11.3	61	_	_	96	_	_	131	-	_
27	_	_	62	_	_	97	96 9/16	40.5	132	131 1/16	52.5
28	27 11/16	12.3	63	62 2/16	27.1	98	_	-	133	-	_
29	-	_	64	-	_	99	_	-	134	133 8/16	53.3
30	_	_	65	64 10/16	28.0	100	99 1/16	41.4	135	_	_
31	30 2/16	13.4	66	_	_	101	-	_	136	135 15/16	54.2
32	_	-	67	-	_	102	101 8/16	42.2	137	_	_
33	32 10/16	14.5	68	67 1/16	29.0	103	-	-	138	-	_
34	_	_	69	_	_	104	104	43.0	139	138 7/16	54.8
35	_	-	70	69 8/16	30.0	105	_	_	140	_	_
36	35 1/16	15.6	71	_	_	106	_	-	141	140 14/16	55.4
37	_	-	72	72	30.9	107	106 7/16	43.9	142	-	_
38	37 9/16	16.7	73	_	_	108	_	_	143	_	_
39	_	_	74	_	_	109	108 14/16	44.8	144	143 5/16	56.2
40	40	17.8	75	74 7/16	32.0	110	_	_			
41	_	_	76	_	_	111	_	_	_		
42	_	_	77	76 14/16	33.1	112	111 6/16	45.8	_		
43	42 7/16	18.9	78	_	-	113	_	_			
44	_	_	79	_	_	114	113 13/16	46.6	_		
45	44 15/16	20.0	80	79 6/16	33.9	115	_	_	_		
46	-	_	81	-	_	116	-	_			



Tested at Full Power with PS-UNI Series power supplies.

Standard Nominal Lengths offered provide minimal shadowing. For alternate lengths, please consult Inside Sales with specific request.

Tunable White (TW68)

Nominal		w	atts	Nominal		w	'atts	Nominal		W	atts	Nominal		W	atts
Length (in)	Actual Length	SO	НО	Length (in)	Actual Length	SO	НО	Length (in)	Actual Length	SO	НО	Length (in)	Actual Length	SO	НО
12	10 11/16	4.6	5.9	47	_	-	-	82	_	_	_	117	116 8/16	41.5	50.8
13	_	-	-	48	47 10/16	18.3	23.1	83	82 1/16	29.9	37.3	118	_	-	_
14	13 3/16	4.6	5.9	49	_	_	_	84	-	_	_	119	119	41.9	51.5
15	_	_	-	50	_	-	_	85	84 9/16	30.5	38.5	120	_	_	_
16	15 10/16	5.9	7.4	51	50 1/16	19.0	24.0	86	-	-	-	121	_	-	_
17	_	_	_	52	_	_	_	87	87	31.4	39.5	122	121 7/16	42.7	52.5
18	_	_	_	53	52 9/16	20.0	25.4	88	-	_	_	123	_	_	_
19	18 2/16	6.7	8.4	54	_	_	_	89	-	_	_	124	123 14/16	43.3	53.0
20	-	_	_	55	_	_	_	90	89 7/16	32.7	40.9	125	_	_	_
21	20 9/16	7.9	9.8	56	55	20.7	26.3	91	_	_	-	126	_	_	_
22	_	-	-	57	_	-	-	92	91 15/16	33.6	41.8	127	126 6/16	44.0	53.5
23	_	-	-	58	57 8/16	21.8	27.7	93	-	-	-	128	_	-	_
24	23	8.7	10.8	59	_	-	-	94	-	-	_	129	128 13/16	45.0	54.3
25	_	_	_	60	59 15/16	22.5	28.6	95	94 6/16	34.9	43.3	130	_	_	_
26	25 8/16	9.8	12.3	61	_	_	_	96	_	_	_	131	_	-	_
27	_	-	-	62	_	_	_	97	96 13/16	35.8	44.2	132	131 5/16	45.6	54.8
28	27 15/16	10.6	13.3	63	62 6/16	23.7	29.8	98	-	_	_	133	-	-	_
29	_	-	-	64	-	-	_	99	-	-	-	134	133 12/16	46.5	55.7
30	_	-	-	65	64 14/16	24.6	30.6	100	99 5/16	36.4	44.8	135	_	-	_
31	30 6/16	11.8	14.8	66	_	_	_	101	-	_	-	136	_	-	_
32	_	-	-	67	_	-	-	102	101 12/16	37.4	45.7	137	136 3/16	46.8	56.3
33	32 14/16	12.6	15.8	68	67 5/16	25.4	31.3	103	-	-	-	138	_	-	_
34	_	-	_	69	_	-	_	104	-	-	_	139	138 11/16	47.3	57.4
35	_	-	-	70	69 12/16	26.7	32.4	105	104 4/16	38.0	46.3	140	_	-	_
36	35 5/16	13.4	16.8	71	_	-	_	106	-	-	-	141	_	-	_
37	_	-	-	72	_	-	_	107	106 11/16	39.0	47.2	142	141 2/16	47.6	58.1
38	37 13/16	14.5	18.3	73	72 4/16	27.6	33.1	108	-	_	_	143	_	-	_
39	_	-	-	74	_	_	_	109	-	_	-	144	143 9/16	48.1	59.1
40	_	-	-	75	74 11/16	28.4	34.3	110	109 2/16	39.7	47.8				
41	40 4/16	15.3	19.3	76	_	-	-	111	-	-	-	-			
42	_	-	-	77	_	_	_	112	111 10/16	40.3	48.9	_			
43	42 11/16	16.4	20.7	78	77 2/16	28.9	35.2	113	-	-	_	-			
44	_	-	-	79	_	-	-	114	-	-	_				
45	_	-	-	80	79 10/16	29.5	36.4	115	114 1/16	40.8	49.7	_			
46	45 3/16	17.2	21.7	81	_	_	_	116	_	_	_	-			



Tested at Full Power with PS-UNI Series power supplies.

Standard Nominal Lengths offered provide minimal shadowing. For alternate lengths, please consult Inside Sales with specific request.

RGB/RGBW (RGB42/RGBW36)

			W	atts					W	atts						W	atts					W	atts	
Nominal Length (in)	Actual Length	RGB	W36	RGI	B42	Nominal Length (in)	Actual	RGB'	W36	RG	B42	Nominal Length (in)		ctual	RGB	W36	RG	B42	Nominal Length (in)	Actual	RGB	W36	RG	B42
(111)	Lengin	so	но	SO	НО	(111)	Length	so	но	so	но	(111)	Le	ength	so	но	so	но	(111)	Length	so	НО	SO	НО
12	10 11/16	4.0	7.3	4.4	8.6	47	46 2/16	14.4	27.5	16.8	31.3	82	81	9/16	26.1	49.6	29.4	53.8	117	_	-	_	-	-
13	12 11/16	4.0	7.3	4.4	8.6	48	_	_	-	_	-	83		_	-	_	_	_	118	117	37.1	66.2	41.3	73.1
14	-	-	-	-	_	49	48 2/16	15.1	28.8	17.5	32.7	84	83	9/16	26.8	50.8	30.0	55.0	119	119	37.8	67.5	41.9	74.0
15	14 10/16	4.5	8.5	5.2	10.0	50	_	_	_	-	-	85		_	-	-	-	_	120	_	_	-	-	-
16	-	_	-	-	_	51	50 1/16	15.8	30.0	18.3	34.0	86	85	8/16	27.4	51.9	30.7	56.2	121	120 15/16	38.6	68.7	42.6	74.9
17	16 10/16	5.1	9.7	5.9	11.3	52	_	_	_	_	_	87		_	_	_	-	_	122	-	_	_	-	_
18	_	_	_	_	_	53	52 1/16	16.4	31.2	18.9	35.1	88	87	8/16	28.0	52.9	31.4	57.3	123	122 15/16	39.2	69.7	43.2	75.3
19	18 9/16	5.6	10.9	6.7	12.6	54	_	_	_	_	_	89			_	_	_	_	124	_	_	_	_	_
20	_	_	_	_	-	55	54	17.0	32.4	19.6	36.3	90	89	7/16	28.6	53.8	32.2	58.4	125	124 14/16	39.7	70.7	43.8	75.7
21	20 9/16	6.2	12.1	7.4	13.9	56	56	17.6	33.5	20.3	37.5	91		-	_	_	_	_	126	-	_	_	_	_
22	-	_	_	-	_	57	-	_	_	-	-	92	91	7/16	29.2	54.8	32.9	59.5	127	126 14/16	40.3	71.7	44.4	76.1
23	22 8/16	6.7	13.3	8.2	15.2	58	57 15/16	18.2	34.7	21.0	38.7	93		-	_	_	_	_	128	_	_	_	-	_
24	_	_	_	_	-	59	-	_	_	_	_	94	93	6/16	29.9	55.8	33.6	60.5	129	128 13/16	40.8	72.8	45.0	76.6
25	24 8/16	7.3	14.5	8.9	16.6	60	59 15/16	18.9	35.9	21.7	39.8	95		-	-	-	-	-	130	-	-	-	-	-
26	-	_	-	-	-	61	-	_	-	-	-	96	95	6/16	30.2	56.3	34.0	61.1	131	130 13/16	41.4	73.8	45.6	77.0
27	26 7/16	8.0	15.7	9.6	18.0	62	61 14/16	19.5	37.1	22.4	41.1	97		-	_	-	-	-	132	-	-	-	-	_
28	-	_	-	-	-	63	-	_	-	-	-	98	97	5/16	30.8	57.2	34.7	62.2	133	132 12/16	41.9	74.8	46.3	77.4
29	28 7/16	8.6	17.0	10.4	19.4	64	63 14/16	20.2	38.4	23.2	42.4	99		_	_	_	-	_	134	_	_	_	-	_
30	-	_	_	-	_	65	-	_	_	_	_	100	99	5/16	31.3	57.9	35.4	63.4	135	134 12/16	42.5	75.5	46.8	78.1
31	30 6/16	9.3	18.2	11.1	20.7	66	65 13/16	20.8	39.7	24.0	43.7	101		-	_	_	_	_	136	-	_	_	_	_
32	_	_	_	-	-	67	_	_	_	-	_	102	101	4/16	31.9	58.6	36.0	64.7	137	136 11/16	43.1	76.3	47.3	78.8
33	32 6/16	9.7	18.8	11.5	21.4	68	67 13/16	21.5	41.0	24.7	45.1	103		-	-	-	-	-	138	-	-	-	-	-
34	-	_	-	-	_	69	-	_	-	-	-	104	103	4/16	32.4	59.3	36.7	65.9	139	138 11/16	43.7	77.0	47.8	79.6
35	34 5/16	10.3	20.0	12.2	22.8	70	69 12/16	22.1	42.3	25.5	46.4	105		_	-	-	-	-	140	_	-	-	_	_
36		_	_	-	-	71	-	_	_	-	_	106	105	3/16	32.9	60.0	37.3	67.2	141	140 10/16	44.3	77.7	48.3	80.3
37	36 5/16	11.0	21.3				71 12/16	22.8	43.5	26.3		107		-	-	-	-	-	142	-	-	-	_	-
38	-			-	-	73			-	_	-	108	107	3/16		60.7				142 10/16	44.9	78.5	48.8	81.0
39	38 4/16					74	73 11/16		44.8	26.9				_	_	-	_	_	144	-	-	-	-	-
40	-			_	_	75		_	-		-		109	2/16										
41	40 4/16					76	75 11/16						1	- 0/1/	-	-	-	70.5						
42	40.0/14	- 12.1	25.0	15.0	- 20.5	77	77.10/14	-	47.0	-	-			2/16										
43	42 3/16					78	77 10/16							- 1/1/	-	-	-	71.4						
44	- 44 2/14	12.0	-	14.0	-	79	70.10/14	-	- 40.4	-	- 50.4		113	1/16										
45	44 3/16					80	79 10/16						,	-	-		-	70.0						
46	_	_	-	-	-	81	-	-	_	-	-	116	115	1/16	36.3	65.0	40.6	72.3						



Tested at Full Power with PS-UNI Series power supplies.

Standard Nominal Lengths offered provide minimal shadowing. For alternate lengths, please consult Inside Sales with specific request.

PIXEL

		W	/atts			w	'atts			W	'atts			w	atts/
Nominal Length	Actual	RGBX18	RGBWX18		Actual	RGBX18	RGBWX18		Actual	RGBX18	RGBWX18		Actual	RGBX18	RGBWX18
(in)	Length	SO	SO	(in)	Length	SO	SO	(in)	Length	SO	SO	(in)	Length	SO	SO
12	8 12/16	4.6	5.7	47	_	_	_	82	_	_	_	117	_	_	_
13	12 11/16	4.6	5.7	48	_	_	-	83	_	_	_	118	_	_	_
14	-	-	_	49	48 2/16	17.4	21.9	84	83 9/16	29.8	37.1	119	119	40.9	51.2
15	-	-	-	50	-	-	-	85	-	_	-	120	-	_	-
16	-	-	_	51	_	_	-	86	_	_	-	121	_	_	-
17	16 10/16	6.1	7.5	52	_	_	-	87	-	_	-	122	-	_	-
18	-	_	-	53	52 1/16	18.9	23.7	88	87 8/16	31.1	38.7	123	122 15/16	42.1	52.8
19	-	_	-	54	_	_	_	89	_	_	_	124	_	_	_
20	-	_	-	55	-	_	_	90	-	_	_	125	-	-	_
21	20 9/16	7.6	9.4	56	56	20.3	25.4	91	-	_	_	126	-	_	_
22	-	_	-	57	_	_	_	92	91 7/16	32.4	40.3	127	126 14/16	43.3	54.3
23	-	_	-	58	-	_	-	93	-	-	-	128	-	_	-
24	-	_	_	59	_	_	-	94	_	_	-	129	_	_	-
25	24 8/16	9.1	11.3	60	59 15/16	21.7	27.1	95	_	_	-	130	_	_	-
26	-	_	-	61	_	-	-	96	95 6/16	33.4	41.6	131	130 13/16	44.5	55.9
27	-	_	_	62	_	_	-	97	_	-	-	132	_	_	-
28	-	_	_	63	_	_	-	98	_	_	-	133	_	_	-
29	28 7/16	10.6	13.2	64	63 14/16	23.0	28.8	99	_	-	-	134	-	_	-
30	-	-	-	65	_	_	-	100	99 5/16	34.6	43.2	135	134 12/16	45.7	57.4
31	-	_	_	66	_	_	-	101	_	_	-	136	-	_	_
32	-	_	-	67	-	_	-	102	-	-	-	137	-	-	-
33	32 6/16	11.7	14.6	68	67 13/16	24.4	30.5	103	-	_	-	138	-	-	-
34	-		-	69	_	_	-	104	103 4/16	35.9	44.8	139	138 11/16	46.9	58.9
35	-	_	-	70	-	_	-	105	-	-	-	140	-	_	-
36	-	_	-	71	-	_	-	106	-	-	-	141	-	_	-
37	36 5/16	13.1	16.5	72	71 12/16	25.8	32.3	107	-	-	-	142	-	_	-
38	-	-	_	73	_	_	-	108	107 3/16	37.2	46.4	143	142 10/16	48.0	60.4
39		-	-	74	_	_	-	109	-	-	-	144	-	-	_
40	-	_	_	75	_	_	-	110	-	_	-				
41	40 4/16	14.6	18.3	76	75 11/16	27.1	33.9	111	_	_	-				
42	-	_	_	77	_	_	-	112	111 2/16	38.4	48.0				
43	-	_	_	78	_	_	-	113	_	_	-				
44	-	_	_	79	_	_	-	114	-	_	-				
45	44 3/16	16.0	20.1	80	79 10/16	28.4	35.5	115	_	_	-				
46	-	-	_	81	-	_	-	116	115 1/16	39.7	49.6				

Linear Illumination System



Voltage Drop Calculator

The below chart assumes nominal voltage of 24 Volts and a Voltage Drop Allowance of 3% through the wire

Wattage			Wire Length Froi	m Power Supply	to Start of Run [ft]	
[W]	12 AWG	14 AWG	16 AWG	18 AWG	20 AWG	22 AWG	24 AWG
5	1088.2	684.4	430.3	270.6	170.2	107.1	67.3
10	544.1	342.2	215.1	135.3	85.1	53.5	33.7
15	362.7	228.1	143.4	90.2	56.7	35.7	22.4
20	272.0	171.1	107.6	67.7	42.6	26.8	16.8
25	217.6	136.9	86.1	54.1	34.0	21.4	13.5
30	181.4	114.1	71.7	45.1	28.4	17.8	11.2
35	155.5	97.8	61.5	38.7	24.3	15.3	9.6
40	136.0	85.5	53.8	33.8	21.3	13.4	8.4
45	120.9	76.0	47.8	30.1	18.9	11.9	7.5
50	108.8	68.4	43.0	27.1	17.0	10.7	6.7
55	98.9	62.2	39.1	24.6	15.5	9.7	6.1
60	90.7	57.0	35.9	22.6	14.2	8.9	5.6
65	83.7	52.6	33.1	20.8	13.1	8.2	5.2
70	77.7	48.9	30.7	19.3	12.2	7.6	4.8
75	72.5	45.6	28.7	18.0	11.3	7.1	4.5
80	68.0	42.8	26.9	16.9	10.6	6.7	4.2
85	64.0	40.3	25.3	15.9	10.0	6.3	4.0
90	60.5	38.0	23.9	15.0	9.5	5.9	3.7
96	56.7	35.6	22.4	14.1	8.9	5.6	3.5

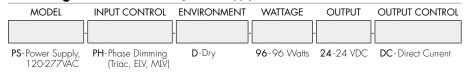


Power Supplies

See fixture and power supply instructions & spec sheet for wiring information. Dimming possible in select models - view Luminii website for list of compatible dimmers.

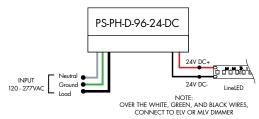
For use with Warm Dim, WD68

Ordering Code Phase Dimming Power Supply 1% 120VAC - 277VAC



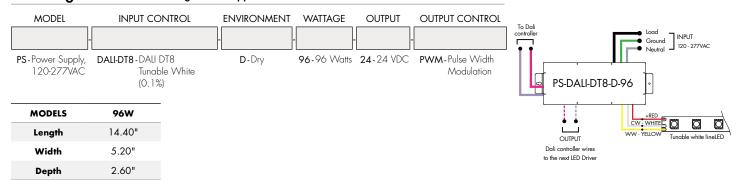


MODELS	96W
Length	8.25"
Width	4.10"
Depth	1.56"

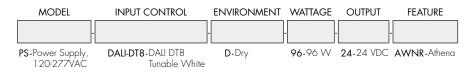


For use with Tunable White, TW68

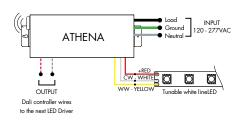
Ordering Code DALI2 Dimming Power Supplies 0.1% 120VAC - 277VAC



Athena DALI2-DT8 LED Driver



MODELS	96W
Length	14.40"
Width	5.20"
Depth	2.60"



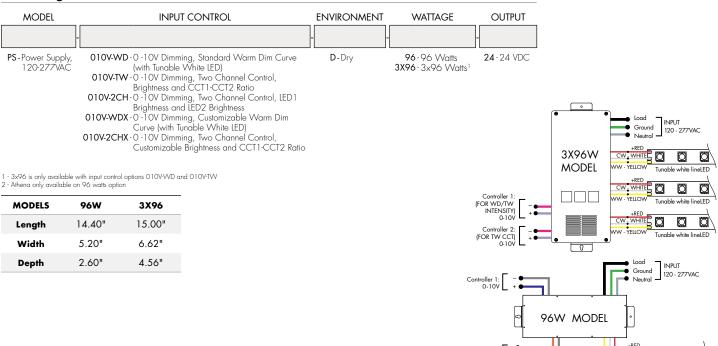


Power Supplies

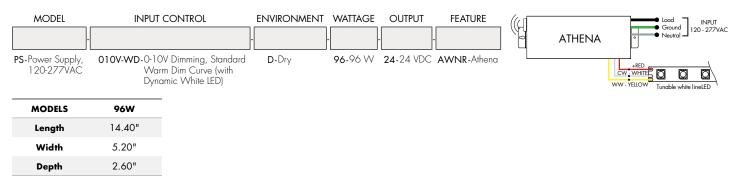
See fixture and power supply instructions & spec sheet for wiring information. Dimming possible in select models - view Luminii website for list of compatible dimmers.

For use with Tunable White, TW68

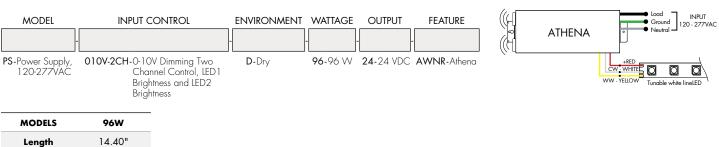
Ordering Code VintageDim® 0 - 10V Dimming Power Supplies 120VAC - 277VAC



Athena 0-10V Warm Dim LED Driver



Athena 0-10V Two Channel LED Driver



5.20"

2.60"

Width

Depth

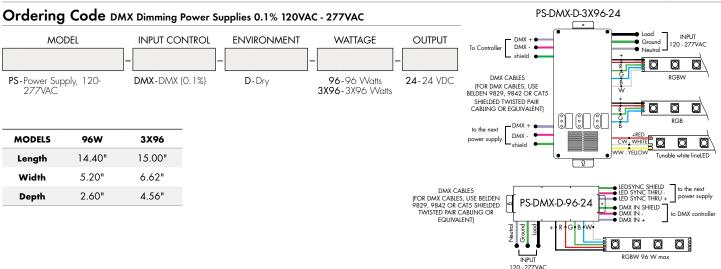


Power Supplies

See fixture and power supply instructions & spec sheet for wiring information. Dimming possible in select models - view Luminii website for list of compatible dimmers.

For use with RGB/RGBW, RGB42/RGBW36 or with Tunable White, TW68

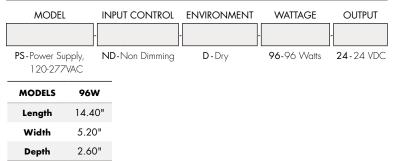
Requires Controller

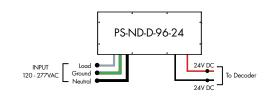


For use with RGB/RGBW/Pixel, RGB42/RGBW36/RGBX18/RGBWX18

Requires Controller and Decoder



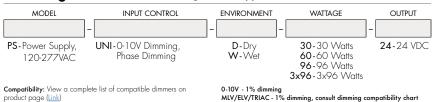




For use with RGB/RGBW/Pixel, RGB42/RGBW36/RGBX18/RGBWX18

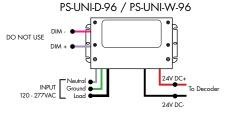
Requires Controller and Decoder



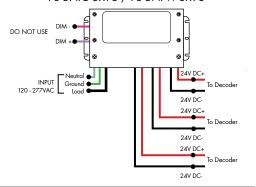


MODELS PS-UNI-W-30W PS-UNI-W-60W PS-UNI-W-96W PS-UNI-W-3X96W 6.50" 7.40 8.66" 11.85" Length Width 3.73" 3.73" 3.73" 4.32" 1.61" 1.61" 1.61" 1.81" Depth

MODELS	PS-UNI-D-30W	PS-UNI-D-60W	PS-UNI-D-96W	PS-UNI-D-3X96W
Length	8.77"	8.77"	8.11"	9.94"
Width	4.27"	4.27"	5.60"	7.61"
Depth	1.83"	1.83"	1.83"	2.02"



PS-UNI-D-3X96 / PS-UNI-W-3X96



product page (Link)



For use with Tunable White Power Supplies



MODEL

DTW-MC

DTW-MC - Tunable White controller

Tunable White wall-mount controller controls lighting fixtures, wireless control of TW lighting fixture. Fits in any standard US switch box. Includes all the outputs in the back of the controller.

Features

- Switch & dimming control function, control range > 20M.
- Smooth transition between light levels.
- Separately operate dimming and color temperature functions.
- Able to control 1 zone with endless receivers.
 Each receiver can maximally be controlled by 8 remotes.
- Power, temperature color and dimming functions operated by push button after receivers are connected.

Operating Voltage

3V DC battery

Color Parameters

- Brightness
- Saturation
- Fading



MODEL
TW-DMX

TW-DMX - DMX controller

standard protocol DMX512. Offers fast and accurate color temperature adjustment and brightness dimming of natural white, warm white and cold white. Designed with a touch color wheel, the DMX512 controller can adjust color temperature and brightness for all white LEDs smoothly and accurately. The DMX controller can control 1 zone with endless decoders.

Tunable White DMX wall-mount controller is a fully touch sensitive controller designed in accordance with

Features

- 1 zone
- 6 color scenes
- DMX Control
- Touch Sensitive Glass Surface
- Dimming and Speed Control
- Memory Function
- Easily Fits Standard US Switch Boxes

Operating Voltage

12 - 24V DC

Color Parameters

- Brightness
- Saturation
- · Primary colors
- Fading
- Color changing speed



MODEL

SLD-DIMTW

SLD-DIMTW - Tunable white LED dimming module

The SLD DimTW is a constant voltage warm dimming LED dimming module. The unique dimming module accepts 0-10V control and mimics a smooth, incandescent dimming curve.

Features

- Flicker free 0-100% dimming
- High efficiency up to 97%
- High precision dimming ratio:>1:1000
- Fully isolated plastic housing
- Comply with EN55015 and FCC part 15 without additional input filter and capacitors
- compact size, high reliability
- 3 years warranty

Operating Voltage

8-48 VDC



For use with Tunable White, RGB/RGBW Power Supplies



The RGBW receiver is easily paired with controller by the click of a button. Receiver can be reset to factory settings at any time.

Each receiver can store one static RGB color, one color sequence, and one brightness setting for the white LED strip. Receivers assigned to the same scene within the same zone will have the same LED static color and color sequence.

Operating Voltage

Power Capacity up to 96W at 24V

Operating Temperature Range from -4°F to +122°F in case

MODEL

RGBW-RC-R

RGBW-RC-R - RGBW receiver



Extends identical signal when connected in series to an RGBW LED control system. The RGBW signal repeater works with Luminii RGB and RGBW controllers, receivers, and decoders.

RGBW signal can be extended indefinitely when adequate power supply (not included) is connected to the system.

Operating Voltage

12-36 VDC

Power Capacity up to 96W at 24V

Operating Temperature Range from -4°F to +122°F in case

MODEL

RGBW-SR

RGBW-SR - RGBW signal repeater



Unique DMX address for the decoder can be set easily and displayed by the numeric display on the case. Changing and resetting the DMX address requires manual input.

Use power repeater to expand output.

Operating Voltage

12-36 VDC

Power Capacity

up to 96W at 24V



MODEL

DDMX-RGBW

DDMX-RGBW - DMX decoder

Operating Temperature Range

from -4°F to +122°F in case



For use with RGB/RGBW Power Supplies



MODEL

RGBW-MC3

RGBW-MC3-4-zone RGBW controller

Easy to operate wireless interface suitable for static or color changing scenes. Control 4 different color zones separately or at the same time. RGBW receiver (RGBW-RC-R) required for operation. Assign multiple receivers per zone to cover a large area.

Color wheel enables highly stable and sensitive color control functionality. Create your own color changing sequences with ease and flexibility.

Power

qty 3 AAA batteries

up to 4 unique zones

Wireless (RF)

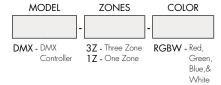
Energy Saving

Deactivates after 10 seconds of inactivity

Color Parameters

- Brightness
- Saturation
- Primary colors
- Speed of color changing sequence
- Fadina





DMX /Wireless RGB-W wall-mount controller controls DMX lighting fixtures, wireless control of RGB-W lighting fixture or use both simultaneously. Fits in any standard US switch box. Includes all the outputs in the back of the controller.

Control brightness levels with a single touch, personalize and memorize 3 different scenes, and even create 3 variations of white.

Programmable advanced DMX512 lighting controller featuring a touch-screen interface. Operates as stand alone controller or integrated with most architectural lighting control systems. Can controller endless DMX512

Mounts to standard single or dual gang wall box with the included power supply inside the junction box.

Features

- 2 in 1 in-Wall Controller: DMX Control or Wireless RGB-W
- 65,000 Color Options, Dimming and Speed
- · Memory Function
- 50 Foot Wireless Range
- Easily Fits Standard US Switch Boxes
- Touch Sensitive Glass Surface
- Includes 10 Built in Programs, or Create and Play Your Own

Operating Voltage

12 - 24V DC

Color Parameters

- Brightness
- Saturation
- · Primary colors
- Fading
- Color changing speed

For use with Tunable White, RGB/RGBW, Pixel Power Supplies



MODEL

TSDMX-E

Features

- Sleek glass design which sits 0.43" from the wall
- Graphical color display to show selected environment

Terminal block design for power and data connections.

- Color/dimmer/speed palette
- · Color temperature mixing
- Touch sensitive buttons. No mechanical parts
- Touch sensitive wheel allows for accurate color selection
- Multi-zone microSD memory
- Multi-room control with 500 scenes, 10 zones
- 1024 DMX channels. Control 340 RGB fixtures
- USB & Ethernet connectivity for programming and control

Power Supply

7 VDC (included)

Programmability

PC, Mac, Tablet, Smartphone

Output Signal

DMX512 (1024 channels)

Color Parameters

- Brightness
- Saturation
- Speed of color changing sequence
- Fading / dimming / brightness

TSDMX-E - Touchscreen DMX controller



For use with Pixel Power Supplies



MODEL SR-DMX-SPI

SR-DMX-SPI - Smart Pixel Decoder

The SR-DMX-SPI is a smart LED pixel decoder that controls RGB/RGBW pixel LED strips with SPI signal. Designed with an OLED backlit panel, the pixel controller allows for easy configuration of most settings. Four push buttons are available for control of the LED functions. *For pixel only.

Features

- 2 in 1 in-Wall Controller: DMX Control or Wireless RGB-W
- SPI signal output for RGB/RGBW pixel light control
- DMX512 controllable and RF/WIFI remote controllable
- Capable of addressing up to 1020 RGB pixels & 765 RGBW pixels
- OLED panel allows for easy configuration

Operating Voltage

12 - 36V DC

Power capacity

up to 96W at 24V

Operating temperature range

from -4°F to +122°F in case

For use with Tunable White, RGB/RGBW Power Supplies



DMX512 decoder with RDM functionality features 5 PWM output channels with common anode. High PWM output frequency range allows the product to be used in HD video conferencing spaces. All DMX products to be installed per DMX512 Standard.

Power

96 Watt

RJ45, XLR-5Pin, Terminal Block

DMX Channels

1 to 5 settable

PWM Output Resolution Ratio

8 or 16 bit

PWM Output Frequency

500Hz - 30KHz

Output Dimming Curve Gamma Value

 $0.1 \sim 9.9$

MODEL

DDMX-5CH-RDM-PRO

DDMX-5CH-RDM-PRO-DMX512 Decoder

RGBW-WI-R creates a local network that enables any electronic device (phone, tablet, etc.) to control the RGB/W strip connected to a RGBW-RC-R receiver.

The control functions are achieved through a free application download for Android and iOS devices called REALCOLOR.



Operating Voltage

12-36 VDC

Power Supply Pl-130-24 (included) **Operating Temperature Range** from $-4^{\circ}F$ to $+122^{\circ}F$ in case

MODEL

RGBW-WI-R

RGBW-WI-R - WIFI generator