6° ULTRA NARROW BEAM STATIC WHITE





OVERVIEW

Evo 16 Long Snoot is a Constant Voltage single source LED spotlight that is machined from aerospace grade aluminium 6063-T6 and comes as standard in white, black and brushed aluminium along with three premium brass finishes. It has five site-changeable optics for flexible beam distribution and fully lockable bearing aided pan and tilt. The ultra narrow beam in our 9.00W 700lm module has a peak intensity of 28223cd. An accessory holder is available separately that can accommodate 55mm (2.16") lenses and louvers. The Jack Plug is compatible with Precision Lighting's 24V Jack systems. The onboard 24V DC driver ensures overcurrent protection and is not polarity sensitive. An external AC to 24V DC power supply is required.

Part L1A / L1B (Dwellings)

Part L2A (General)

Part L2A (Display)



PERFORMANCE

FWHM	6°
Luminous Flux	650 lm
Peak Intensity	28223 cd
ССТ	2700K 3000K 3500K 4000K
CRI Min.	92 TYP
Drive Current	375 mA
Nom. Voltage	24 V
Max. Wattage	9.00 W
Dimming	0-10V DALI
Driver Type	Constant Voltage Remote AC to 24VDC
Class	SELV Class III

Category	IP20
Material	Machined AL 6063-T6 Machined Brass
Finishes	Brushed Aluminium White RAL9010 Black RAL9005 Rubbed Bronze* Polished Brass* Brushed Brass *
Weight	450g 0.99lb
Mounting	Basis Track 24V Monopoints
Movement	Pan 360° Tilt 180°
Lockable	Pan & Tilt
Accessories	Separate Snoots Louver Lenses 55mm (2.16")
TM65 TM66	18.98kgCO2e 2.4
Lifetime	L90B10 100,000hrs 5 year warranty

DIMENSIONS

220 (8.66) (6.02) 066 (Ø2.59) mm (inches)

PHOTOMETRY

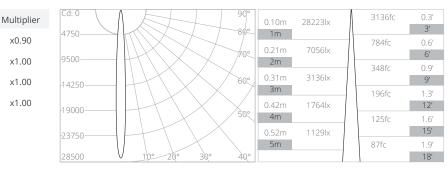
ССТ

2700K

3000K

3500K

4000K



Data at 3000K

ORDER CODE

	Mounting		Model		Finish			ССТ		Beam Angle		
		-	492	-			-					
	Luminaire Only †				WH	White RAL 9010		2792	2700K 92CRI		UN	Ultra Narrow 6°
ВТ	Basis Track‡				ВК	Black RAL 9005		3092	3000K 92CRI		NA	Narrow 10°
MPZ	Surface Monopoint				AL	Brushed Aluminium ‡		3592	3500K 92CRI		ME	Medium 15°
MPS	Trimless Monopoint				RB	Rubbed Bronze‡		4092	4000K 92CRI		FL	Flood 30°
MPY	Node Monopoint				РВ	Polished Brass					WF	Wide Flood 55°
MPX	Flat Monopoint				SB	Brushed Brass						

Example Code: MPZ-492-WH-3092UN

*Premium & custom finishes are built to order, subject to an extended lead time & MOQ See Drivers, Power Supplies and Accessories sections for further order codes

[†] This luminaire requires a mounting option, if ordering individually mounting option must be ordered separately

[‡] Basis Track is only available in **AL** Brushed Aluminium and **RB** Rubbed Bronze Finishes

precision by luminii

10° NARROW BEAM STATIC WHITE



OVERVIEW

Evo 16 Long Snoot is a Constant Voltage single source LED spotlight that is machined from aerospace grade aluminium 6063-T6 and comes as standard in white, black and brushed aluminium along with three premium brass finishes. It has five site-changeable optics for flexible beam distribution and fully lockable bearing aided pan and tilt. The narrow beam in our 9.00W 700lm module has a peak intensity of 15476cd. An accessory holder is available separately that can accommodate 55mm (2.16") lenses and louvers. The Jack Plug is compatible with Precision Lighting's 24V Jack systems. The onboard 24V DC driver ensures overcurrent protection and is not polarity sensitive. An external AC to 24V DC power supply is required.

Part L1A / L1B (Dwellings)

Part L2A (General)

Part L2A (Display)



PERFORMANCE

FWHM	10°
Luminous Flux	653 lm
Peak Intensity	15476 cd
ССТ	2700K 3000K 3500K 4000K
CRI Min.	92 TYP
Drive Current	375 mA
Nom. Voltage	24 V
Max. Wattage	9.00 W
Dimming	0-10V DALI
Driver Type	Constant Voltage Remote AC to 24VDC
Class	SELV Class III

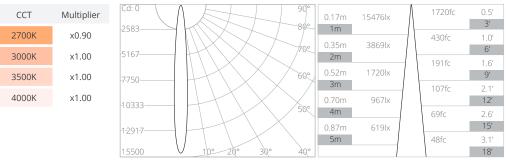
Category	IP20
Material	Machined AL 6063-T6 Machined Brass
Finishes	Brushed Aluminium White RAL9010 Black RAL9005 Rubbed Bronze* Polished Brass* Brushed Brass *
Weight	450g 0.99lb
Mounting	Basis Track 24V Monopoints
Movement	Pan 360° Tilt 180°
Lockable	Pan & Tilt
Accessories	Separate Snoots Louver Lenses 55mm (2.16")
TM65 TM66	18.98kgCO2e 2.4
Lifetime	L90B10 100,000hrs 5 year warranty

DIMENSIONS

220 (8.66)

(Ø2.59) mm (inches)

PHOTOMETRY



Data at 3000K

ORDER CODE

	Mounting		Model		Finish			ССТ		Beam Angle		
		-	492	-			-					
	Luminaire Only †				WH	White RAL 9010		2792	2700K 92CRI		UN	Ultra Narrow 6°
ВТ	Basis Track‡				ВК	Black RAL 9005		3092	3000K 92CRI		NA	Narrow 10°
MPZ	Surface Monopoint				AL	Brushed Aluminium ‡		3592	3500K 92CRI		ME	Medium 15°
MPS	Trimless Monopoint				RB	Rubbed Bronze‡		4092	4000K 92CRI		FL	Flood 30°
MPY	Node Monopoint				РВ	Polished Brass					WF	Wide Flood 55°
MPX	Flat Monopoint				SB	Brushed Brass						

Example Code: MPZ-492-WH-3092NA

**Premium & custom finishes are built to order, subject to an extended lead time & MOQ See Drivers, Power Supplies and Accessories sections for further order codes

[†] This luminaire requires a mounting option, if ordering individually mounting option must be ordered separately

[‡] Basis Track is only available in **AL** Brushed Aluminium and **RB** Rubbed Bronze Finishes

precision by luminii

16° MEDIUM BEAM STATIC WHITE



OVERVIEW

Evo 16 Long Snoot is a Constant Voltage single source LED spotlight that is machined from aerospace grade aluminium 6063-T6 and comes as standard in white, black and brushed aluminium along with three premium brass finishes. It has five site-changeable optics for flexible beam distribution and fully lockable bearing aided pan and tilt. The medium beam in our 9.00W 700lm module has a peak intensity of 5671cd. An accessory holder is available separately that can accommodate 55mm (2.16") lenses and louvers. The Jack Plug is compatible with Precision Lighting's 24V Jack systems. The onboard 24V DC driver ensures overcurrent protection and is not polarity sensitive. An external AC to 24V DC power supply is required.

Part L1A / L1B (Dwellings)

Part L2A (General)

Part L2A (Display)



PERFORMANCE

FWHM	16°
Luminous Flux	623 lm
Peak Intensity	5671 cd
ССТ	2700K 3000K 3500K 4000K
CRI Min.	92 TYP
Drive Current	375 mA
Nom. Voltage	24 V
Max. Wattage	9.00 W
Dimming	0-10V DALI
Driver Type	Constant Voltage Remote AC to 24VDC
Class	SELV Class III


Category	IP20
Material	Machined AL 6063-T6 Machined Brass
Finishes	Brushed Aluminium White RAL9010 Black RAL9005 Rubbed Bronze* Polished Brass* Brushed Brass *
Weight	450g 0.99lb
Mounting	Basis Track 24V Monopoints
Movement	Pan 360° Tilt 180°
Lockable	Pan & Tilt
Accessories	Separate Snoots Louver Lenses 55mm (2.16")
TM65 TM66	18.98kgCO2e 2.4
Lifetime	L90B10 100,000hrs 5 year warranty

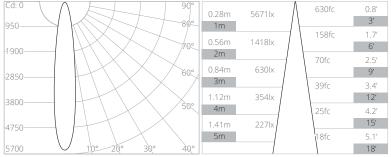
DIMENSIONS

220 (8.66) (6.02) 066 (02.59)

mm (inches)

PHOTOMETRY





Data at 3000K

ORDER CODE

	Mounting		Model		Finish			ССТ		Beam Angle		
		-	492	-			-					
	Luminaire Only †				WH	White RAL 9010		2792	2700K 92CRI		UN	Ultra Narrow 6°
ВТ	Basis Track‡				ВК	Black RAL 9005		3092	3000K 92CRI		NA	Narrow 10°
MPZ	Surface Monopoint				AL	Brushed Aluminium ‡		3592	3500K 92CRI		ME	Medium 15°
MPS	Trimless Monopoint				RB	Rubbed Bronze‡		4092	4000K 92CRI		FL	Flood 30°
MPY	Node Monopoint				РВ	Polished Brass					WF	Wide Flood 55°
MPX	Flat Monopoint				SB	Brushed Brass						

Example Code: MPZ-492-WH-3092ME

**Premium & custom finishes are built to order, subject to an extended lead time & MOQ See Drivers, Power Supplies and Accessories sections for further order codes

[†] This luminaire requires a mounting option, if ordering individually mounting option must be ordered separately

[‡] Basis Track is only available in **AL** Brushed Aluminium and **RB** Rubbed Bronze Finishes

PI ECISION by luminii

30° FLOOD BEAM STATIC WHITE



OVERVIEW

Evo 16 Long Snoot is a Constant Voltage single source LED spotlight that is machined from aerospace grade aluminium 6063-T6 and comes as standard in white, black and brushed aluminium along with three premium brass finishes. It has five site-changeable optics for flexible beam distribution and fully lockable bearing aided pan and tilt. The flood beam in our 9.00W 700lm module has a peak intensity of 1652cd. An accessory holder is available separately that can accommodate 55mm (2.16") lenses and louvers. The Jack Plug is compatible with Precision Lighting's 24V Jack systems. The onboard 24V DC driver ensures overcurrent protection and is not polarity sensitive. An external AC to 24V DC power supply is required.

Part L1A / L1B (Dwellings)
Part L2A (General)
Part L2A (Display)



PERFORMANCE

FWHM	30°
Luminous Flux	637 lm
Peak Intensity	1652 cd
CCT	2700K 3000K 3500K 4000K
CRI Min.	92 TYP
Drive Current	375 mA
Nom. Voltage	24 V
Max. Wattage	9.00 W
Dimming	0-10V DALI
Driver Type	Constant Voltage Remote AC to 24VDC
Class	SELV Class III

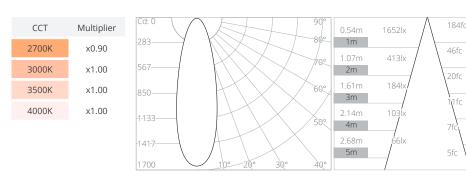
Category	IP20
Material	Machined AL 6063-T6 Machined Brass
Finishes	Brushed Aluminium White RAL9010 Black RAL9005 Rubbed Bronze* Polished Brass* Brushed Brass *
Weight	450g 0.99lb
Mounting	Basis Track 24V Monopoints
Woulding	basis frack 24V Moriopolitis
Movement	Pan 360° Tilt 180°
Lockable	Pan & Tilt
Accessories	Separate Snoots Louver Lenses 55mm (2.16")
TM65 TM66	18.98kgCO2e 2.4
Lifetime	L90B10 100,000hrs 5 year warranty

DIMENSIONS

220 (8.66) (6.02) 20 (8.66)

mm (inches)

PHOTOMETRY



Data at 3000K

1.6

3′

3.2

6'

4.8'

9'

6.4

12′

8.0′

15'

96

18′

ORDER CODE

	Mounting Model			Finish				ССТ		Beam Angle		
		-	492	-			-					
	Luminaire Only †				WH	White RAL 9010		2792	2700K 92CRI	UN	Ultra Narrow 6°	
ВТ	Basis Track‡				ВК	Black RAL 9005		3092	3000K 92CRI	NA	Narrow 10°	
MPZ	Surface Monopoint				AL	Brushed Aluminium ‡		3592	3500K 92CRI	ME	Medium 15°	
MPS	Trimless Monopoint				RB	Rubbed Bronze ‡		4092	4000K 92CRI	FL	Flood 30°	
MPY	Node Monopoint				PB	Polished Brass				WF	Wide Flood 55°	
MPX	Flat Monopoint				SB	Brushed Brass						

Example Code: MPZ-492-WH-3092FL

*Premium & custom finishes are built to order, subject to an extended lead time & MOQ See Drivers, Power Supplies and Accessories sections for further order codes

[†] This luminaire requires a mounting option, if ordering individually mounting option must be ordered separately

[‡] Basis Track is only available in **AL** Brushed Aluminium and **RB** Rubbed Bronze Finishes

50° WIDE FLOOD BEAM STATIC WHITE





OVERVIEW

Evo 16 Long Snoot is a Constant Voltage single source LED spotlight that is machined from aerospace grade aluminium 6063-T6 and comes as standard in white, black and brushed aluminium along with three premium brass finishes. It has five site-changeable optics for flexible beam distribution and fully lockable bearing aided pan and tilt. The wide flood beam in our 9.00W 700lm module has a peak intensity of 633cd. An accessory holder is available separately that can accommodate 55mm (2.16") lenses and louvers. The Jack Plug is compatible with Precision Lighting's 24V Jack systems. The onboard 24V DC driver ensures overcurrent protection and is not polarity sensitive. An external AC to 24V DC power supply is required.

Part L1A / L1B (Dwellings)

Part L2A (General)

Part L2A (Display)



PERFORMANCE

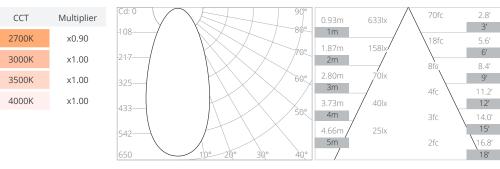
FWHM	50°
Luminous Flux	605 lm
Peak Intensity	633 cd
ССТ	2700K 3000K 3500K 4000K
CRI Min.	92 TYP
Drive Current	375 mA
Nom. Voltage	24 V
Max. Wattage	9.00 W
Dimming	0-10V DALI
Driver Type	Constant Voltage Remote AC to 24VDC
Class	SELV Class III

Category	IP20
Material	Machined AL 6063-T6 Machined Brass
Finishes	Brushed Aluminium White RAL9010 Black RAL9005 Rubbed Bronze* Polished Brass* Brushed Brass *
Weight	450g 0.99lb
Mounting	Basis Track 24V Monopoints
Movement	Pan 360° Tilt 180°
Lockable	Pan & Tilt
Accessories	Separate Snoots Louver Lenses 55mm (2.16")
TM65 TM66	18.98kgCO2e 2.4
Lifetime	L90B10 100,000hrs 5 year warranty

DIMENSIONS

220 220 (8.66) (6.02) 0066 (002.59) mm (inches)

PHOTOMETRY



Data at 3000K

ORDER CODE

	Mounting		Model			Finish			ССТ		Beam Angle	
		-	492	-			-					
	Luminaire Only †				WH	White RAL 9010		2792	2700K 92CRI		UN	Ultra Narrow 6°
ВТ	Basis Track‡				ВК	Black RAL 9005		3092	3000K 92CRI		NA	Narrow 10°
MPZ	Surface Monopoint				AL	Brushed Aluminium ‡		3592	3500K 92CRI		ME	Medium 15°
MPS	Trimless Monopoint				RB	Rubbed Bronze‡		4092	4000K 92CRI		FL	Flood 30°
MPY	Node Monopoint				PB	Polished Brass					WF	Wide Flood 55°
MPX	Flat Monopoint				SB	Brushed Brass						

Example Code: MPZ-492-WH-3092WF

**Premium & custom finishes are built to order, subject to an extended lead time & MOQ See Drivers, Power Supplies and Accessories sections for further order codes

[†] This luminaire requires a mounting option, if ordering individually mounting option must be ordered separately

[‡] Basis Track is only available in **AL** Brushed Aluminium and **RB** Rubbed Bronze Finishes

24V CONSTANT VOLTAGE 16 SERIES



DRIVER COMPATIBILITY

DRIVERS

100W | DIMMING: 1-10V

NO. OF LIGHTS PER DRIVER 1 to 9 **VOLTAGE REGION** 230V FOR NORTH AMERICA No WATTAGE 100W **OUTPUT VOLTAGE 24V** SUPPLY TYPE Constant Voltage **DRIVER LOCATION** Remote



ORDER CODE PSCV-100-24-A-OS

LENGTH 240mm (9.44") **WIDTH** 50mm (1.96")

HEIGHT 34mm (1.34")





130W | DIMMING: 1-10V

NO. OF LIGHTS PER DRIVER 1 to 12 **VOLTAGE REGION 230V**

FOR NORTH AMERICA No WATTAGE 130W **OUTPUT VOLTAGE 24V** SUPPLY TYPE Constant Voltage **DRIVER LOCATION** Remote

I IVF +OUT **NEUTRAL** -OUT FARTH • 0-10V + 0-10V -

ORDER CODE PSCV-130-24-A-OS

LENGTH 240mm (9.44") **WIDTH** 63mm (2.48")

HEIGHT 37mm (1.46")





100W | DIMMING: DALI

NO. OF LIGHTS PER DRIVER 1 to 10 **VOLTAGE REGION** 230V FOR NORTH AMERICA No WATTAGE 130W **OUTPUT VOLTAGE 24V** SUPPLY TYPE Constant Voltage

ORDER CODE PSCV-100-24-D-EL

DRIVER LOCATION Remote



LENGTH 388mm (15.2") **WIDTH** 42mm (1.65")

HEIGHT 30mm (1.18")





24V CONSTANT VOLTAGE 16 SERIES



DRIVER COMPATIBILITY

DRIVERS

100W | DIMMING: 1-10V

NO. OF LIGHTS PER DRIVER 1 to 9 **VOLTAGE REGION 120V** FOR NORTH AMERICA Yes WATTAGE 100W **OUTPUT VOLTAGE 24V SUPPLY TYPE** Constant Voltage **DRIVER LOCATION** Remote



ORDER CODE USCV-100-24-A-MW-ENC

LENGTH 550mm (21.6") **WIDTH** 65mm (2.60")

HEIGHT 57mm (2.25")



96W | DIMMING: PHASE

NO. OF LIGHTS PER DRIVER 1 to 8 **VOLTAGE REGION** 120V FOR NORTH AMERICA Yes WATTAGE 96W **OUTPUT VOLTAGE 24V** SUPPLY TYPE Constant Voltage

DRIVER LOCATION Remote



ORDER CODE USCV-96-24-P-LU

LENGTH 380mm (14.9") **WIDTH** 77mm (3.03")

HEIGHT 57mm (2.24")



100W | DIMMING: DALI

NO. OF LIGHTS PER DRIVER 1 to 9 **VOLTAGE REGION** 120V FOR NORTH AMERICA Yes WATTAGE 100W **OUTPUT VOLTAGE 24V** SUPPLY TYPE Constant Voltage **DRIVER LOCATION** Remote

LIVE • +OUT NEUTRAL • OUT FARTH -DALI DALI

ORDER CODE USCV-100-24-D-EL-ENC

LENGTH 550mm (21.6") **WIDTH** 65mm (2.60")

HEIGHT 57mm (2.25")



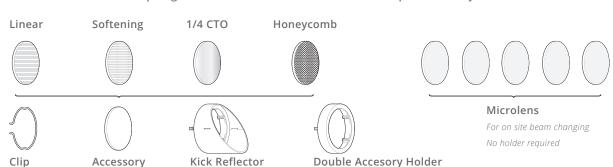
16 SERIES SPOTLIGHT ACCESSORIES



FOR USE WITH EVO 16 | RETRO 16 | MICROSPOT 16

ACCESSORIES

The 16 series track and surface spotlights can accomodate accessories with snap in accessory holders.



Can hold 2 accessories

Double Accessory Holder

Included with holder

Can hold 2 accessories

 HEIGHT
 14mm (0.551")

 DAIMETER
 63mm (2.480")

PART CODE 254-BK



Can hold 2 accessories

Kick Reflector Accessory Holder

Use only with the Glare Guard Snoot

 HEIGHT
 54mm (2.126")

 DAIMETER
 63mm (2.480")

PART CODE 255-BK



Honeycomb Louvre

Enhances glare control

 THICKNESS
 3.2mm (0.126")

 DAIMETER
 55mm (2.165")

PART CODE 995-55-BK



1/4 CTO Dichroic

CCT warming - approx 300K

THICKNESS 1.8mm (0.071") **DAIMETER** 55mm (2.165")

PART CODE 997-1/4CTO-55



Softening Lens

Heavy Diffusion of beam

THICKNESS 3.2mm (0.126") **DAIMETER** 55mm (2.165")

PART CODE 991-55



Linear Lens

Elongates beam

THICKNESS 3.9mm (0.154") **DAIMETER** 55mm (2.165")

PART CODE 992-55



OPTICS

Microlens - Intense Light Engine Only

For on site beam angle changes. No holder required.

THICKNESS 1.0mm (0.039") **DAIMETER** 49.5mm (1.949")

PART CODE 931-01 Ultra Narrow

931-02 Narrow 931-03 Medium 931-04 Flood 931-05 Wide Flood



24V CONSTANT VOLTAGE SYSTEM

MOUNTING OPTIONS

MOUNTING OPTIONS

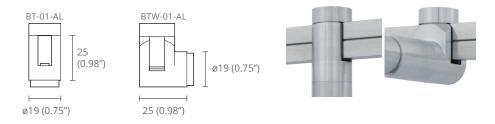
BT & BTW - BASIS TRACK

For use with Precision Lighting Basis Track

ADAPTOR CODE FINISH

BT-01-AL Brushed Aluminium BT-01-RB Rubbed Bronze

BTW-01-AL Brushed Aluminium BTW-01-RB Rubbed Bronze

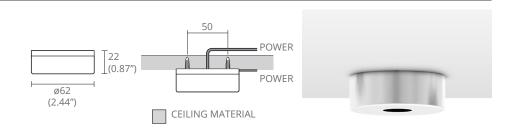


MPZ - SURFACE MONOPOINT

For blind mounting on solid surfaces

MONOPOINT CODE FINISH

MPZ-01-ALBrushed AluminiumMPZ-01-WHWhite RAL 9010MPZ-01-BKBlack RAL 9005MPZ-01-RBRubbed BronzeMPZ-01-PBPolished BrassMPZ-01-SBBrushed Brass



MPS - TRIMLESS MONOPOINT

For use with plasterboard / sheetrock

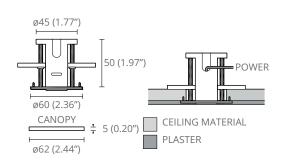
Note: Canopy not standard, for non-trimless install.

MONOPOINT CODE FINISH

MPS-01-AL Brushed Aluminium

CANOPY CODE FINISH

MPS-02-AL Brushed Aluminium
MPS-02-BK Black RAL 9005
MPS-02-WH White RAL 9010





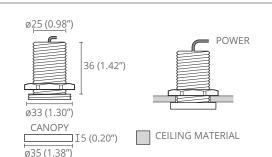
MPY - NODE MONOPOINT

For use in cabinetry

Note: rear access required after install

MONOPOINT CODE FINISH

MPY-05-AL Brushed Aluminium
MPY-05-WH White RAL 9010
MPY-05-BK Black RAL 9005
MPY-05-RB Rubbed Bronze
MPY-05-PB Polished Brass
MPY-05-SB Brushed Brass





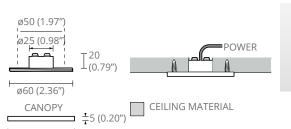
MPX - FLAT MONOPOINT

For use with most mounting surfaces

Note: wiring void required

MONOPOINT CODE FINISH

MPX-02-AL Brushed Aluminium
MPX-02-WH White RAL 9010
MPX-02-BK Black RAL 9005
MPX-02-RB Rubbed Bronze
MPX-01-PB Polished Brass
MPX-01-SB Brushed Brass





RCLPLLSALES@LUMINII.COM LUMINII.COM | PRECISIONLIGHTING.CO.UK

ø62 (2.44")