LETO 44 PLUS

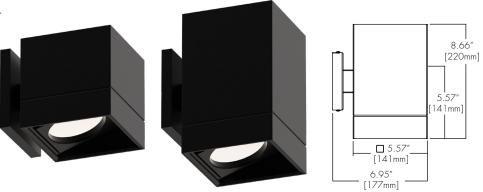


Features

- Four output options available up to 2000 lumens.
- Nine drivers selections available to cover wide range of applications.
- Five year warranty.

Finish Options













Technical Information

OUTPUT OPTIONS	700 lm	1000 lm	1500 lm	2000 lm
Fixture wattage	6.2 W	9.6 W	14.6 W	20.5 W
Delivered Lumen at 3500K	486 lm	730 lm	1134 lm	1620 lm
Efficacy	78 lm/W	76 lm/W	78 lm/W	79 lm/W
Center Beam Candlepower	757 cd	1137 cd	1767 cd	2524 cd


	TM-30					
Multiplier	CRI	Rf	R_g	R9		
0.80	93+	93	102	50+		
0.92	93+	92	100	50+		
0.97	93+	92	103	50+		
1.00	93+	93	102	50+		
1.07	93+	92	101	50+		
1.05	93+	92	101	50+		
	0.80 0.92 0.97 1.00	0.80 93+ 0.92 93+ 0.97 93+ 1.00 93+ 1.07 93+	Multiplier CRI Rf 0.80 93+ 93 0.92 93+ 92 0.97 93+ 92 1.00 93+ 93 1.07 93+ 92	Multiplier CRI Rf Rg 0.80 93+ 93 102 0.92 93+ 92 100 0.97 93+ 92 103 1.00 93+ 93 102 1.07 93+ 92 101		

Ordering Code

Integral Driver Example: Fixture LET44P-WM-S-07-25K-ASM-DL-WH-WH-PHSD-NA

Remote Driver Example: Fixture LET44P-WM-S-07-25K-ASM-DL-WH-PHSD-NA-HRM-LET44P-WM-07-25K-PHSD-NA

Fixture								
MODEL	TYPE	SIZE	OUTPUT	ССТ	OPTIC	ACCESSORY	BODY FINISH	BAFFLE FINISH
	-]-	-	-		-		-
							Standard	Standard
LET44P - Leto 44 Plus	WM-Wall Mount	S - Small ¹ M - Medium	07 - 700 (6.2W) 10 - 1000 (9.6W) 15 - 1500 (14.6W)	25K - 2500K 27K - 2700K 30K - 3000K	ASM - Asymmetric	DL - Diffusing Lens	WH - White BK - Black SL - Silver	WH - White BK - Black SL - Silver
			20 - 2000 (20.5W)	35K - 3500K 40K - 4000K			Premium ²	Premium ²
				65K - 6500K			MA - Mocha CC - Charcoal CR - Cerulean FB - Firebrick	MA - Mocha CC - Charcoal CR - Cerulean FB - Firebrick



PHSD - Forward/Reverse Phase, 1% Dimming, 120V Only 010S - 0-10V, 1% Dimming, 120/277V 0103 - 0-10V, 1% Dimming, 347V Only⁴ 010L - EldoLED, 0-10V, Linear, 0.1% Dimming, 120/277V⁴ 010G - EldoLED, 0-10V, Log, 0.1% Dimming, 120/277V⁴ DALI - EldoLED, DALI Protocol 2, DT-6, 0.1% Dimming, 120/277V⁴ DALIB - EldoLED, DALI Protocol 2, DT-8, 0.1% Dimming, 120/277V⁴ LUTE - Lutron Hilume Ecodigital, 1% Dimming, 120V/277V^{3,4} DMX - EldoLED, DMX, 0.1% Dimming, 120V/277V^{3,4}

Size Small max output is 1500 lumens.
 Premium finishes may have extended lead times. Custom RALs are available, please consult Inside Sales with specific request.
 SuLUTE diver is not available at 700 lumens.

NA - None EMG - Emergency Driver^{4,5}

- 5 Emergency option comes prewired from factory with driver in remote housing. 8W of continuous power provided for a minimum of 90 minutes. Must be installed within 30 feet of luminaire using 18 AWG wire. Not available with 0103, DMX, DALI8 or LUTE Driver.
 6 AWNR/CSMB available upon request, contact Senso for details.

CONTACT FACTORY FOR MORE OPTIONS.

LETO 44 PLUS WALL MOUNT ASYMMETRIC CYLINDER



Lens

Diffusing Lens



LETO 44 PLUS



Remote Driver Housing

Depending on the options selected in the order code on page 1, a Remote Driver Housing may be required. This will automatically be generated and put on your order as necessary.



Maxin	num mounting distance to luminaire using 18 AWG wire							
PHSD	0108	0103	010L	010G	DALI	DALI8	LUTE	DMX
16'	16'	16'	72'	72'	72'	72'	15'	149'

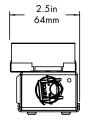
4" J-box

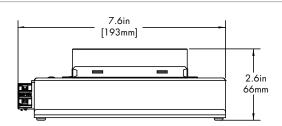
Minimum volume required to mount drivers in junction box: $70 \text{mm} \times 40 \text{mm} \times 30 \text{mm}$.

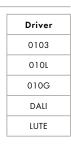


Driver PHSD 0108

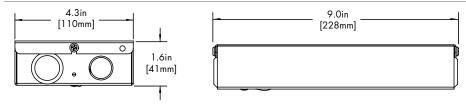
HRM Single with Externally Mounted Driver







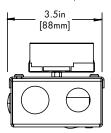
HRM Double

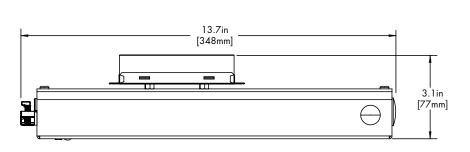


Driver DALI8 DMX

EMG Emergency Driver







Driver **EMG**

LETO 44 PLUS



Standard Finish

BK Black WH White SL Silver







Premium Finish

Two tone with Black Baffle Finish. Any combination may be used for baffle and body finishes.

MA Mocha CC Charcoal CR Cerulean FΒ ${\sf Firebrick}$







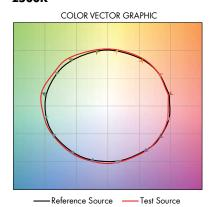


LETO 44 PLUS WALL MOUNT ASYMMETRIC CYLINDER

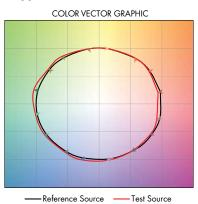


TM-30

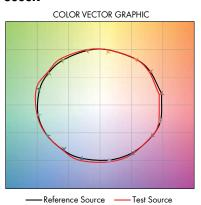
2500K



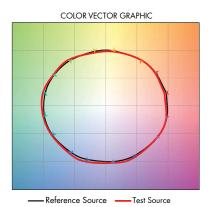
2700K



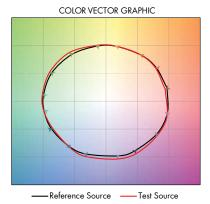
3000K



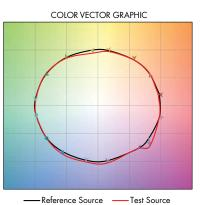
3500K



4000K



6500K



Photometry

