O 44 MINI TUNABLE WHITE & WARM DIM



Features

- Faceted metal reflectors provide beam spreads between 20° to 60°.
- Three output options available up to 1500 lumens.
- Nine drivers selections available to cover wide range of applications.
- Five year warranty.





Technical Information

TYPE	WD	TW2765		
OUTPUT OPTIONS	700 lm (S/M/L)	1000 lm (M/L)	1500 lm (M/L)	
Fixture wattage	7.2 W	11.4 W	16.5 W	
Delivered Lumen	819 lm	1288 lm	1617 lm	
Efficacy	114 lm/W	113 lm/W	98 lm/W	
Center Beam Candlepower (20° Faceted Reflector)	1689 cd	2680 cd	3464 cd	


	TM-30						
ССТ	CRI	Rf	R_g	R9			
1800K	94	90	93	61			
3000К	94	89	97	72			
2700K	91	90	96	59			
6500K	93	87	97	73			

Ordering Code

Integral Driver Example: Fixture LET11M-WM-S-07-WD1830-F20-NA-WH-WH-RDS-WH-PHSD-NA

Remote Driver Example: Fixture LET11M-WM-S-07-WD1830-F20-NA-WH-WH-RDS-WH-PHSD-NA-HRM-LET11M-WM-07-WD1830-PHSD-NA

F	ixtı	Jre	



DRIVER OPTIONS9 CANOPY/ HOUSING CANOPY FINISH DRIVER

RDS-Round Slim SQS-Square Slim SQR-Square Semi-Recessed⁵

Standard WH-White BK-Black S-Silver $Premium^3$

MA-Mocha CC-Charcoal CR-Cerulean FB-Firebrick BZ-Bronze WN-Warm Nickel AB-Aged Brass

PHSD-Forward/Reverse Phase, 1% Dimming, 120V Only 010S-0-10V, 1% Dimming, 120/277V 0103-0-10V, 1% Dimming, 347V Only 010I-EldoLED, 0-10V, Linear, 0.1% Dimming, 120/277V 010G-EldoLED, 0-10V, Log, 0.1% Dimming, 120/277V DALI-EldoLED, DALI Protocol 2, DT-6, 0.1% Dimming, 120/277V DALIS-EldoLED, DALI Protocol 2, DT-8, 0.1% Dimming, 120/277V LUTE-Lutron Hilume Ecodigital, 1% Dimming, 120V/277V DMX-EldoLED, DMX, 0.1% Dimming, 120V/277V

TW2765 only available with Drivers 010L/010G/DALI8/DMX. Not available with EMG driver option.
TW2765 requires HRM - Remote Power Supply.
Premium finishes may have extended lead times. Custom RALs are available, please consult Inside Sales with specific request.
Size Small is not available with accessory HC Honeycomb.

SQR Canopy with PHSD/010S is not available with 700 lumens
LUTE driver is not available at 700 lumens.

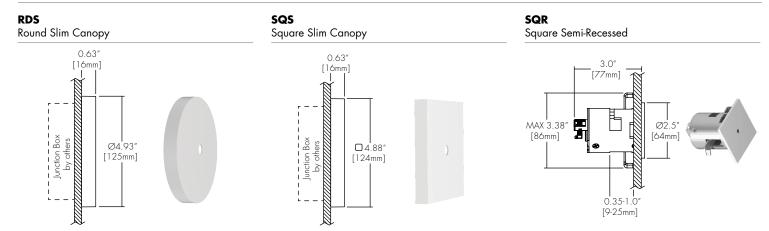
7 - Drivers 0103/010L/010G/DAII/DAII8/DMX/LUTE/EMG are only available with HRM - Remote Power Supply.
8 - Emergency option comes prewired from factory with driver in remote housing. 8W of continuous power provided for a minimum of 90 minutes. Must be installed within 30 feet of luminaire using 18 AWG wire. Not available with 0103, DMX, DAII8 or LUTE Driver.
9 - AWNR/CSMB available upon request.

CONTACT FACTORY FOR MORE OPTIONS

NA-None EMG-Emergency Driver^{7,8}



Canopy



RDS or SQS			
Integral Drivers	PHSD, 010S		
Remote Drivers	0103, 010L, 010G, DALI, DALI8, LUTE, DMX		

SQR				
Integral Drivers				
Remote Drivers	PHSD, 010S, 0103, 010L, 010G, DALI, DALI8, LUTE, DMX			

Lens & Accessory Options

DL HC Diffusing Lens ${\sf Honeycomb}$





Optics

FXX (20°, 30°, 60°) Faceted Reflector





Remote Driver Housing

Depending on the options selected in the order code on page 1, a Remote Driver Housing may be required. This will automatically be generated and put on your order as necessary.



Maxin	num mo	ounting	distanc	e to lu	minaire	using	18 AW	3 wire
PHSD	0108	0103	010L	010G	DALI	DALI8	LUTE	DMX
16'	16'	16'	72'	72'	72'	72'	15'	149'

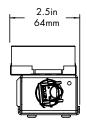
4" J-box

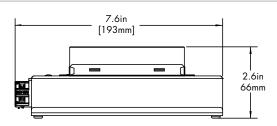
Minimum volume required to mount drivers in junction box: 70mm x 40mm x 30mm.

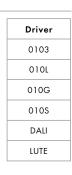


Canopy	+	Driver
RDS	+	PHSD
RDS	+	0108
SQS	+	PHSD
sqs	+	0108

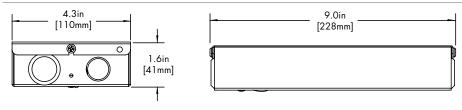
HRM Single with Externally Mounted Driver







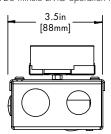
HRM Double

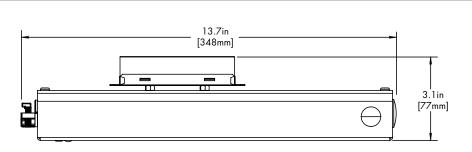




EMG Emergency Driver

120 minute EMG operation time.





Driver EMG



Standard Finishes

BK Black



WH





Premium Finishes

MA Mocha










CR



FΒ



ΒZ






WN



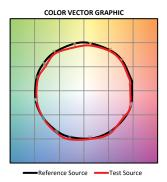


TM-30

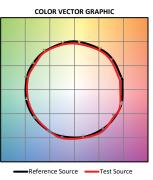
Warm Dim 1800K




Warm Dim 3000K



Tunable White 2700K

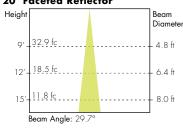


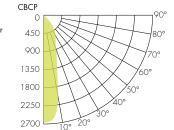
Tunable White 6500K



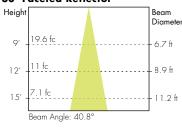
Photometry

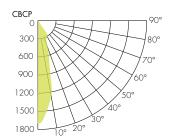
20° Faceted Reflector





30° Faceted Reflector





60° Faceted Reflector

