ETO 44 MINI

ISPENDED CYLINDER



□ 4.92″

6.0 [1.83m]

M - Medium

S - Small

2.87"

[73mm]

Ø 2.5" [64mm]

8.3

[210mm]

NA-None EMG-Emergency Driver^{7,8}

L - Large

13.6"

[346mm]

[125mm]

Features

- Faceted metal reflectors provide beam spreads between
- Three output options available up to 1500 lumens.
- Nine drivers selections available to cover wide range of applications.
- Five year warranty.









OUTPUT OPTIONS	700 lm	1000 lm	1500 lm S/M/L	
Size	S/M/L	S/M/L		
Fixture wattage	6.5 W	9.8 W	14.8 W	
Delivered Lumen	693 lm	1030 lm	1450 lm	
Efficacy	107 lm/W	105 lm/W	98 lm/W	
Center Beam Candlepower (20° Faceted Reflector)	1985 cd	2951 cd	4128 cd	

		TM-30			
ССТ	Multiplier	CRI	Rf	R_g	R9
2500K	0.80	93+	93	102	50+
2700K	0.92	93+	92	100	50+
3000К	0.97	93+	92	103	50+
3500K	1.00	93+	93	102	50+
4000K	1.07	93+	92	101	50+
6500K	1.05	93+	92	101	50+

Ordering Code

RDS-Round Slim SQS-Square Slim RTL-Round Flangeless SQR-Square Semi-Recessed²

 $Integral\ Driver\ Example:\ Fixture\ LET44M-S-S-07-25K-F20-NA-WH-WH-RDS-WH-SS2-NA-PHSD-NA-WH-RDS-WH-SS2-NA-PHSD-NA-WH-RDS-WH-R$

Remote Driver Example: Fixture LET44M-S-S-07-25K-F20-NA-WH-WH-RDS-WH-SS2-NA-PHSD-NA-HRM-LET44M-S-07-25K-PHSD-NA

Fixture

MODEL	TYPE	SIZE	OUTPUT	ССТ	OPTIC	ACCESSORY	BODY FINISH	BAFFLE FINISH
	-	-	-	-		-		-
							Standard	Standard
LET44M-Leto 44 Mini	S -Suspended	S-Small M-Medium L-Large	07-700 lumens (6.5W) 10-1000 lumens (9.8W) 15-1500 lumens (14.8W)		F20-20 Degree, Faceted F30-30 Degree, Faceted F60-60 Degree, Faceted	NA-No Accessory DL-Diffusing Lens HC-Honeycomb Louver ³	WH-White BK-Black SL-Silver	WH-White BK-Black SL-Silver
				35K-3500K 40K-4000K			Premium ¹	Premium ¹
				65K-6500K			MA-Mocha CC-Charcoal CR-Cerulean FB-Firebrick BZ-Bronze WN-Warm Nickel AB-Aged Brass	MA-Mocha CC-Charcoal CR-Cerulean FB-Firebrick BZ-Bronze WN-Warm Nickel AB-Aged Brass
CANOPY/ HOUSIN	IG CANOPY	FINISH	SUSPENSION TYPE S	SUSPENISION FINI	SH	DRIVER		DRIVER OPTIONS9
	-	-	-		-		-	
	Standar	·d		Standard				

NA-None⁴ WH-White

BK-Black

SL-Silver

Premium¹

MA-Mocha CC-Charcoal CR-Cerulean FB-Firebrick BZ-Bronze WN-Warm Nickel AB-Aged Brass	MA-Mocha ⁵ CC-Charcoal ⁵ CR-Cerulean ⁵ FB-Firebrick ⁵ BZ-Bronze ⁵ WN-Warm Nickel ⁵ AB-Aged Brass ⁵
Ab-Aged bidss	Ab-Aged bidss-

WH-White BK-Black

SL-Silver

Premium

SS2-Solid Stem, 2ft SS3-Solid Stem, 3ft SS6-Solid Stem, 6ft

POA-2 Powered Aircraft, 6ft

- 1 Premium finishes may have extended lead times. Custom RALs are available, please consult Inside Sales with Prefixing initiates may have exercised accumulations with 700 lumens, specific request, SQR Canopy with 010S/PHSD is not available with size small.

 HC Honeycomb Louver is not available with size small.

 Must select NA None when POA 2 Powered Aircraft Suspension is selected.

 These finishes are only available with SS Solid Stem Suspension.

PHSD-Forward/Reverse Phase, 1% Dimming, 120V Only² 010S-0-10V, 1% Dimming, 120/277V² 0103-0-10V, 1% Dimming, 347V Only² 010L-EldoLED, 0-10V, Linear, 0.1% Dimming, 120/277V⁷ 010G-EldoLED, 0-10V, Log, 0.1% Dimming, 120/277V⁷ DALI-EldoLED, DALI Protocol 2, DT-6, 0.1% Dimming, 120/277V⁷ DALIB-EldoLED, DALI Protocol 2, DT-6, 0.1% Dimming, 120/277V⁷ LUTE-Lutron Hilume Ecodigital, 1% Dimming, 120V/277V² DMX-EldoLED, DMX, 0.1% Dimming, 120V/277V²

6 - LUTE driver is not available at 700 lumens.
7 - Drivers 0103/010L/010G/DALI/DALI8/DMX/LUTE/EMG are only available with Remote Power Supply.
8 - Emergency option comes prewired from factory with driver in remote housing. 8W of continuous power provided for a minimum of 90 minutes. Must be installed within 30 feet of luminaire using 18 AWG wire.
Not available with 0103, DMX, DALIB or LUTE Driver.
9 - AWNR/CSMB available upon request.

CONTACT FACTORY FOR MORE OPTIONS.

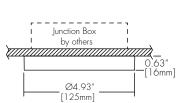
LETO 44 MINI SUSPENDED CYLINDER



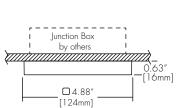


Canopy

RDS Round Slim Canopy

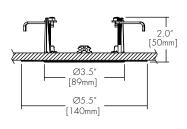


SQS Square Slim Canopy



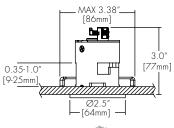


RTL Round Flangless Canopy





SQR Semi-Recessed





	RDS or SQS or SQR	RTL
Integral Drivers	PHSD, 010S	
Remote Drivers	0103, 010L, 010G, DALI, DALI8, LUTE, DMX	PHSD, 010S, 0103, 010L, 010G, DALI, DALI8, LUTE, DMX

Suspension

SSX (2', 3', 6' max) Solid Stem



POA (6' incl.) 2 Powered Aircraft



Lens & Accessory Options

Diffusing Lens



HC Honeycomb



Optics

FXX (20°, 30°, 60°) Faceted Reflector



O 44 MINI





Remote Driver Housing

Depending on the options selected in the order code on page 1, a Remote Driver Housing may be required. This will automatically be generated and put on your order as necessary.



Maximum mounting distance to luminaire using 18 AWG wire								
PHSD	0108	0103	010L	010G	DALI	DALI8	LUTE	DMX
16'	16'	16'	72'	72'	72'	72'	15'	149'

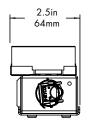
4" J-box

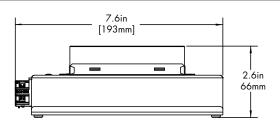
Minimum volume required to mount drivers in junction box: 70mm x 40mm x 30mm.



Canopy	+	Driver
RDS	+	PHSD
RDS	+	0108
SQS	+	PHSD
SQS	+	0108

HRM Single with Externally Mounted Driver

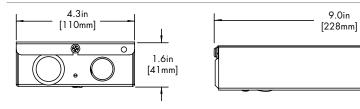




9.0in

Driv	er
010)3
010)L
010	G
010)S
DA	LI
LUT	E

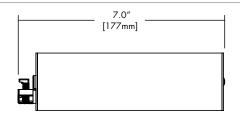
HRM Double





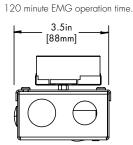
HRM Cylinder Driver

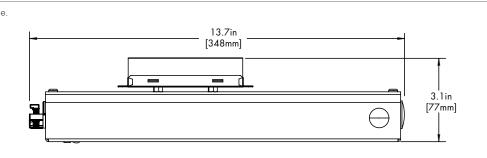




Canopy	+	Driver
SQR	+	0108
SQR	+	PHSD

EMG Emergency Driver





Driver EMG

LETO 44 MINI SUSPENDED CYLINDER



Standard Finishes

BK Black



WH

White



CR



Premium Finishes

MA Mocha



Charcoal







FΒ



ΒZ



WN

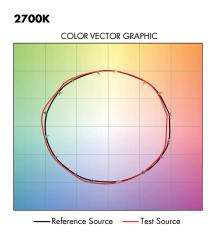


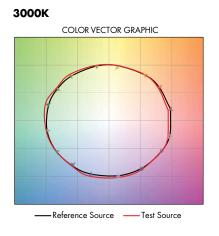
LETO 44 MINI

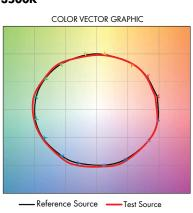


TM-30

2500K COLOR VECTOR GRAPHIC -Test Source Reference Source — 3500K COLOR VECTOR GRAPHIC

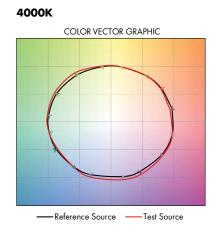


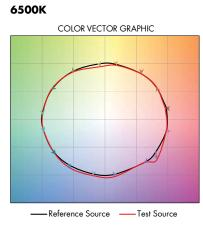




Beam

4.6 ft

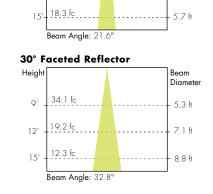




Photometry

Height

20° Faceted Reflector



51.0 fc

