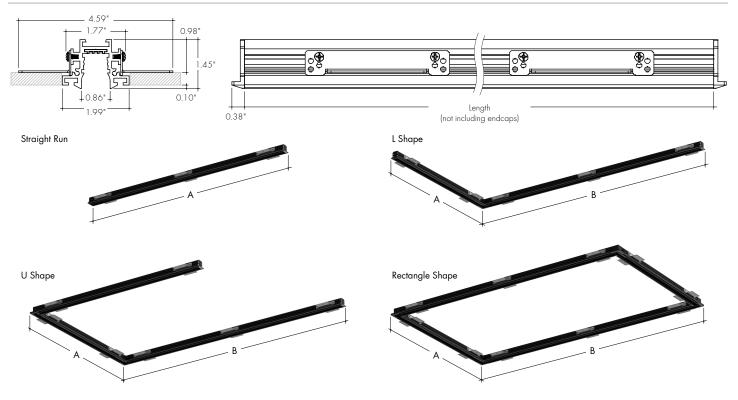




Features

- Deep Recessed track supports Stenos directional and ambient modules, as well as track heads
- Minimalist and narrow track seamlessly integrates into environments while concealing modules
- Two channel track allows independent dim control for groups of modules when paired with appropriate power supplies
- Custom drawing and approval is required for every STENOS Track System prior to order acceptance.
- Snap-in Electrical Joiners include magnetic black/white Cover Plates to maintain clean aesthetic.
- 24 VDC Class 2 power supply
- 4A max on track
- 96W max on track
- For ceiling thicknesses from
- 0.375" up to 1.25"
- Dry location only

Product Dimensions



Ordering Code

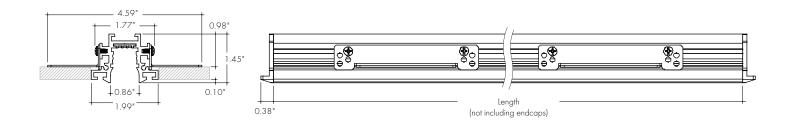
example: STD-R-22-BK-UNV-113-C-XXXXXX-X

MODEL	SHAPE	OVERALL LENGTH ²	FINISH	POWER SUPPLY ³]-[WATTAGE	SERIAL NUMBER
STD-Stenos Deep Recessed Trimmed Track	S-Straight Run R-Rectangle Shape L-L Shape U-U Shape	-Overall run length of system/shape (rounded up to the nearest foot)	BK-Black WH-White	ND-Non-Dim, PSV+ND UNV-Phase and 0-10V, 1%, PDCU 010V-LIN-0-10V Linear, 0.1%, PS010V-LIN 010V-LOG-0-10V Logarithmic, 0.1%, PS010V-LOG 010V-LIN-AWNR-0-10V Linear, 0.1%, PS010V-LOG-AWNR 010V-LOG-AWNR-0-10V Linear, 0.1%, PS010V-LOG-AWNR DALI-DALI, 0.1%, PSDAUL DMX-DMX, 0.1%, PSDAUL DMX-DMX, 0.1%, PSDMX L3D-Lutron EccSystem, 1%, L3D 2CH010V-2 Channel 0-10V, 0.1%, PSDMX 2CH010V-4 Channel DMX, 0.1%, PSDMX 2CH010V-AWNR-2 Channel 0-10V with Lutron Athena, 0.1%, PS010V-2CH-AWNR	_	(see page 3 for details)	Serial Number, entered by Luminii

Custom drawing and approval is required for every STENOS Track System prior to order acceptance. Allow 2 weeks (typical) for custom drawing generation/confirmation process. Use STENOS Track System Sketch Grid to convey as
many details as possible including: shape, dimension of each leg, desired location of power feeds, and location of track modules (Directional, Ambient, Track Heads).
 Mechanical joiners are required for sections longer than 12ft.
 Power supplies are 120-277 VAC input, unless otherwise noted.

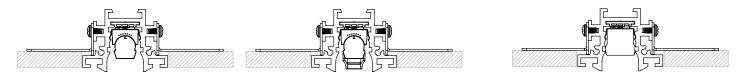
1 | 1] REV0.506202024 *LUMINII RESERVES THE RIGHTS TO CHANGE SPECIFICATION & INSTRUCTION WITHOUT NOTICE

Product Dimensions



Stenos Deep Trimless Track with Directional Module and Louver

Stenos Deep Trimless Track with Ambient Module and Louver

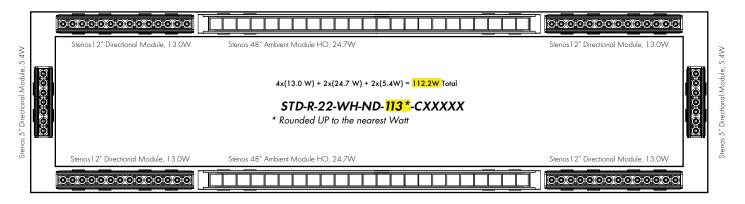




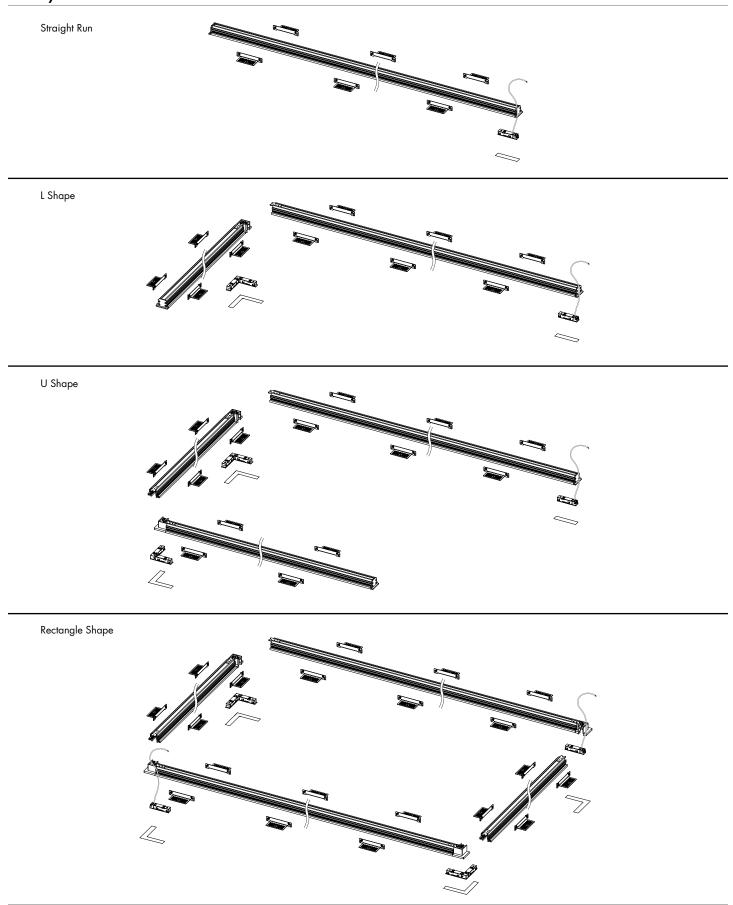
Wattage Calculation Guide

Stenos Track Module	Wattage	Lumens (3000K)	Length	Reference
STENOS 3″ Directional Module	2.6 W	250 lm	2.5 in	
STENOS 5″ Directional Module & STENOS 5″ Wall Wash Module	5.4 W	520 lm 275 lm	4.8 in	
STENOS 12" Directional Module & STENOS 12" Wall Wash Module	13.0 W	1260 lm 665 lm	11.8 in	
STENOS 1" Track Head Long 15° optic Regressed Baffle STENOS 1" Track Head Short 15° optic Regressed Baffle	6.6 W 5.2 W	565 lm 458 lm	4.9 in	
STENOS 24" Ambient Module SO	5.5 W	475 lm	24.4 in	
STENOS 24" Ambient Module HO	12.3 W	1000lm	24.4 in	
STENOS 48″ Ambient Module SO	11.0 W	950 lm	48.0 in	
STENOS 48" Ambient Module HO	24.7 W	2025 lm	48.0 in	

Wattage Calculation Guide (Example)



Factory Built Sections





Power Supplies

See Power Supply instructions and spec sheet for wiring information. For a complete list of compatible dimmers, see Compatible Dimming Chart on the Resources page.

Single Channel Control

-ND

Non-Dimming, 120-277VAC, PSV-ND-D

MODELS	96W
Length	14.40"
Width	5.20"
Depth	2.60"

-UNV

Universal, Phase (MLV/ELV/Triac) and 0-10V, 1% 120-277VAC, PDCU-W

MODELS	96W
Length	8.66"
Width	3.73"
Depth	1.61"

-010V-LIN/LOG

0-10V, 0.1% Linear/Logarithmic, 120 - 277VAC, PS010V

MODELS	96W
Length	14.40"
Width	5.20"
Depth	2.60"

-DALI

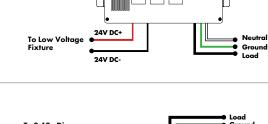
DALI, 0.0%, 120 - 277VAC, PSDALI

Model	96W
Length	14.40"
Width	5.20"
Depth	2.60"

-DMX

DMX, 0.0%, 120 - 277VAC, PSDMX

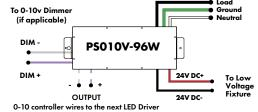
MODELS	96W
Length	14.40"
Width	5.20"
Depth	2.60"

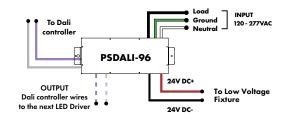


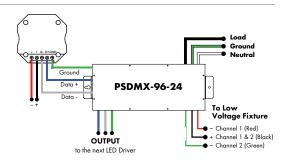
To 0-10V Dimmer (if applicable) DIM - • DIM + • To on/off Switch

PDCU-W-96

Load







Power Supplies

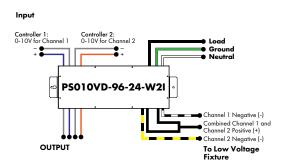
See Power Supply instructions and spec sheet for wiring information. For a complete list of compatible dimmers, see Compatible Dimming Chart on the Resources page.

Two Channel Control

-2CH010V

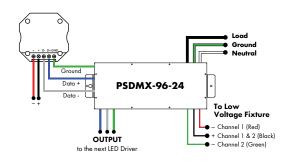
2 CHANNEL 0-10V, 0.1% LINEAR, 120-277VAC, PS010WD-W2I

MODELS	96W
Length	14.40"
Width	5.20"
Depth	2.60"



-2CHDMX 2 CHANNEL DMX, 0.0%, 120-277VAC, PSDMX

MODELS	96W
Length	14.40"
Width	5.20"
Depth	2.60"



TC-144-XX

Track Cover, 144"

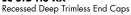
Track Components (for field configurable systems)

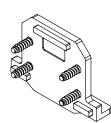
To minimize voltage drop, it is recommended to not exceed 24ft of track per power feed or 3 track joiners per power feed.

JOIN-M-ST

Mechanical Joiner Brackets

EC-STD-H3-XX





Blank End Cap for ending a Recessed Deep Trimless run

JOIN-M-L-STD-FF-XX Recessed Deep Trimless Mechanical L Joiner

STD-48/95/144-FF/MF-XX

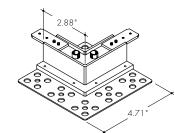
1 4 5

Stenos Deep Trimless Track, Recessed

ſ

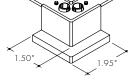
n"

0.86"



For creating a 90° in-plane corner. For use with FF Front Flange and ST-JOIN-E-F Electrical Joiner only.

JOIN-M-L-STD-XX

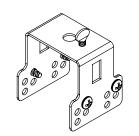


Used for mechanically joining adjacent Track sections

Recessed Deep Trimless Mechanical L Joiner

For creating a 90° in-plane corner For use with MF Backer Flange only.

MB-STL Mounting Bracket, Hanger Bar or Threaded Rod



Hanger bars ordered separately. Threaded rod and nuts not included For use every 30" and 8" from each end.



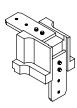
Track Covers ship complete with Recessed Deep Trimless Track and cover unoccupied sections of track. They are field cuttable and can be used to protect channel during the mudding process. Additional can be ordered, if necessary.

JOIN-M-W-STD-XX

TC-96-XX

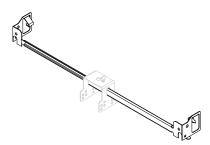
Track Cover, 96"

Recessed Deep Trimless Mechanical Wall to Ceiling Joiner



For creating a 90° Wall to Ceiling corner

PF-HB-ALL Hanger Bars for use with **MB-STL** Mounting Bracket



For use to mount to joists. MB-STL not included.

ХХ	Color
WH	White
BK	Black

Track Components

To minimize voltage drop, it is recommended to not exceed 24ft of track per power feed or 3 track joiners per power feed.

ST-JOIN-E-P

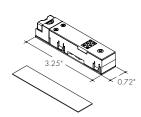
Electrical Power Feed, with black and white Cover Plates

ST-JOIN-E-P-72 Electrical Power Feed, 72" Plenum Cable

ST-JOIN-E-S

Electrical Joiner, Straight, with black and white Cover Plates

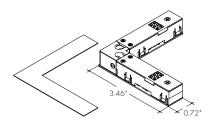
For electrically joining adjacent Track sections



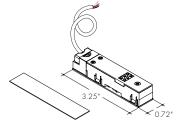
For use with 18AWG field wires with max outer diameter 0.3" (cable and power feed do not ship pre-assembled)

ST-JOIN-E-L

Electrical Joiner, L with black and white Cover Plates



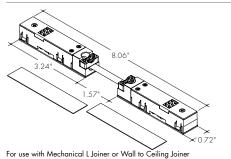
_____.



with Black and White cover plates (cable and power feed do not ship pre-assembled)

ST-JOIN-E-F

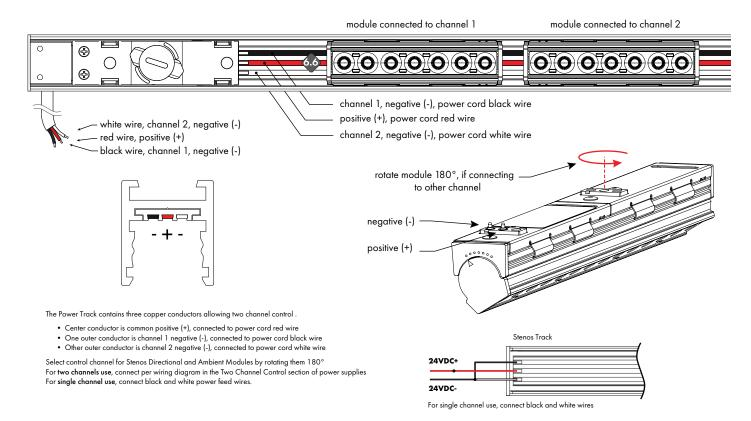
Electrical Joiner, Flexible with black and white Cover Plates



For for use with Mechanical L Joiner

Wiring and Multiple Channels

For **single channel** use, connect black and white power feed wires. For **two channel** use, connect per wiring diagram in the Two Channel Control section of power supplies



www.luminii.com



STENOS Track System Sketch Grid

Use grid below to sketch out details of the STENOS Track System. Include as many details as possible such as:

- Shape
- Dimensions of each leg
- Location of Power Feeds
- Location and Type of Track Modules (Directional, Ambient, Track Heads)
 Ceiling Thickness (for Trimless Tracks)

Note: 96W max, 24ft max, and 3 electrical joiners max per power feed See example on next page



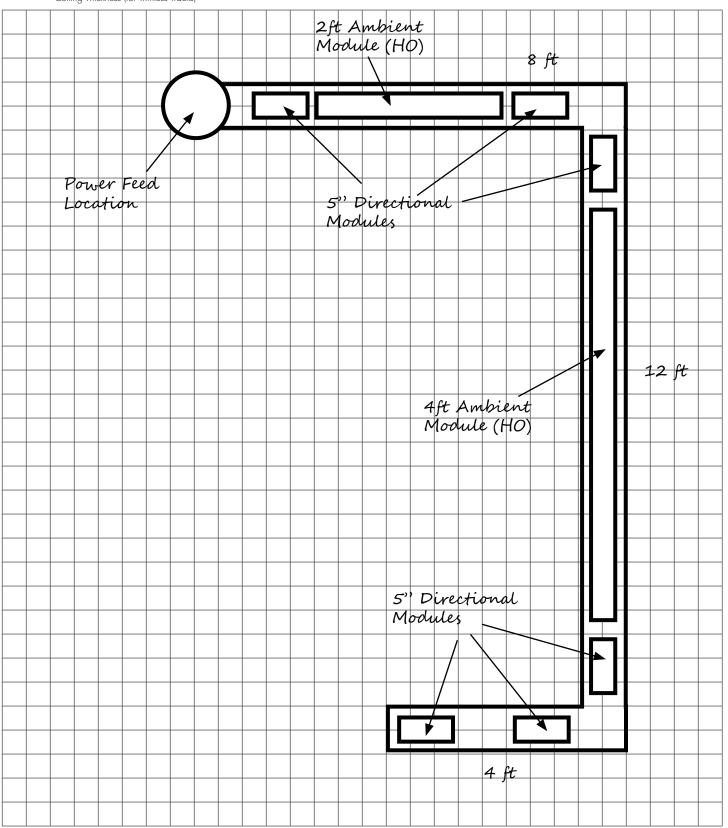
Note: 96W max, 24ft max, and 3 electrical joiners max

per power feed

STENOS Track System Sketch Grid (Example)


Use grid below to sketch out details of the STENOS Track System. Include as many details as possible such as:

- Shape
- Dimensions of each leg
- Location of Power Feeds
- Location and Type of Track Modules (Directional, Ambient, Track Heads)
 Ceiling Thickness (for Trimless Tracks)





Additional Stenos Products





Stenos Directional Module



Stenos Directional Module with Louver



Stenos Directional Module with Wall Wash



Stenos Ambient Module

Stenos Ambient Module with Louver



